



Some statements and estimates in this material may represent expectations about future events or results that involve risks and uncertainties known and unknown. There is no guarantee that the events or results referred to in these expectations will occur.

These expectations are based on present assumptions and analyses from the viewpoint of our management, based on their experience, the macroeconomic environment, market conditions in the energy sector and our expected future results, many of which are not under Cemig's control.

Important factors that can lead to significant differences between actual results and projections about future events or results include Cemig's business strategy, Brazilian and international economic conditions, technology, Cemig's financial strategy, changes in the energy sector, hydrological conditions, conditions in the financial markets, uncertainty regarding future results of operations, plans and objectives as well as other factors. Because of these and other factors, our actual results may differ significantly from those indicated in or implied by these statements.

The information and opinions contained herein should not be understood as a recommendation to potential investors and no investment decision should be based on the truthfulness, or completeness as of the date hereof of this information or these opinions. None of Cemig's professionals nor any of their related parties or representatives shall have any liability for any losses that may result from the use of the content of this presentation.

To evaluate the risks and uncertainties as they relate to Cemig, and to obtain additional information about factors that could lead to different results from those estimated by Cemig, please consult the section on Risk Factors included in our Formulário de Referência filed with the Brazilian Securities Commission – CVM, and in Form 20-F filed with the U.S. Securities and Exchange Commission – SEC.

All figures are in BR GAAP.






In the Power Industry since **1952**

As of June 10th, 2016
 In the Brazilian Energy Industry

109



8.1 GW Total installed capacity	y
---------------------------------	---


532,000 km Electricity Distribution lines

9,500 km	Power Transmission lines	
9,500 KIII	rower manshinssion mics	

Cemig at a Glance



- Based in State of Minas Gerais, controlling shareholder
 - Assets in 23 Brazilian states and Chile
- Strong financial profile:
 - 1Q16 Net revenues: R\$4.5 B EBITDA: R\$0.6 B
 - 1Q15 Net revenues: R\$5.8 B EBITDA: R\$2.6 B
- Highest liquidity in the sector
 - listed on 3 stock exchanges New York, São Paulo, Madrid
 - More than 120,000 shareholders in more than 40 countries
 - Average Daily Trading Volume in 2015
 R\$45.4M in Bovespa and US\$12.4M in NYSE
- Solid dividend policy
 - Minimum 50% payout ratio
 - Every two years, may pay extra dividends, if cash conditions permit
- Shareholder Structure:





The Brazil advantage

An Emerging Powerhouse Economy

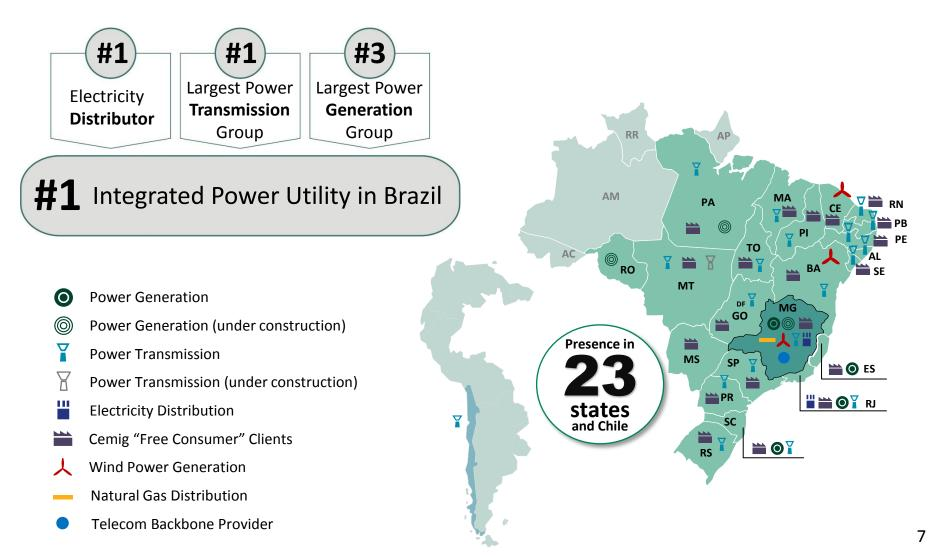
#1	Latin American economy
#7	Ranking of economy in world ⁽¹⁾
R\$5.9 Trillion	GDP 2015
-3.88%	GDP growth 2016 ⁽²⁾
206 M	Population

Cemig is Uniquely Positioned



Unmatched scale

Largest Integrated Utility in Brazil

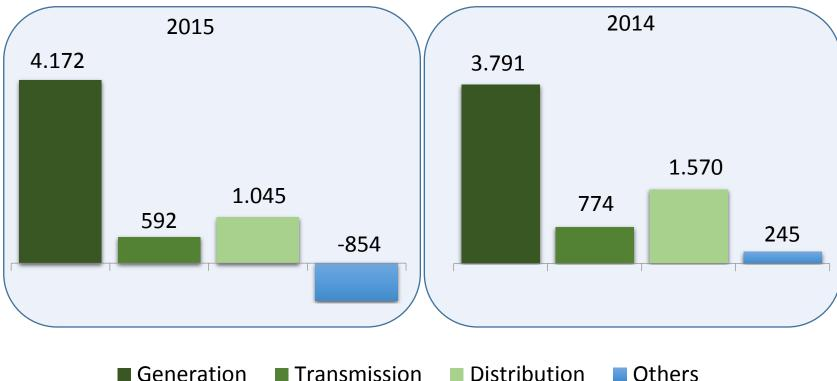




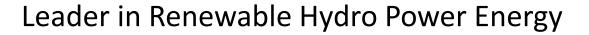
Diversified portfolio

Diversified, Low Risk Business Portfolio

Breakdown of Ebitda



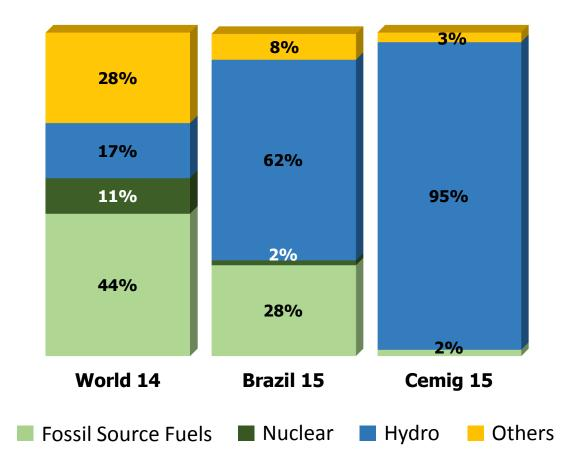
Most of the revenues are inflation protected





Renewable Leader

Power Generation by Source



Source: EPE [BEN 2011 – Preliminar Results and IEA [Key World EnergyStatistics-2010]

Strong governance

✓ Minas Gerais, controlling shareholder – a positive influence

- one of fastest growing, investor-friendly states in Brazil
- growth and profitability interest aligned with minority shareholders
- 7 from a total of 15 members are appointed by minority shareholders

✓ Pro-market corporate bylaws include

- Minimum 50% dividend payout
- Capex limited to 40% of EBITDA
- Net debt limited to 2.5x EBITDA
- Net debt limited to 50% of total cap.

✓ Leader in sustainability

- Only Latin American utility in DJSI Dow Jones since 1999
- Included in the ISE Bovespa Sustainability Index since 2005

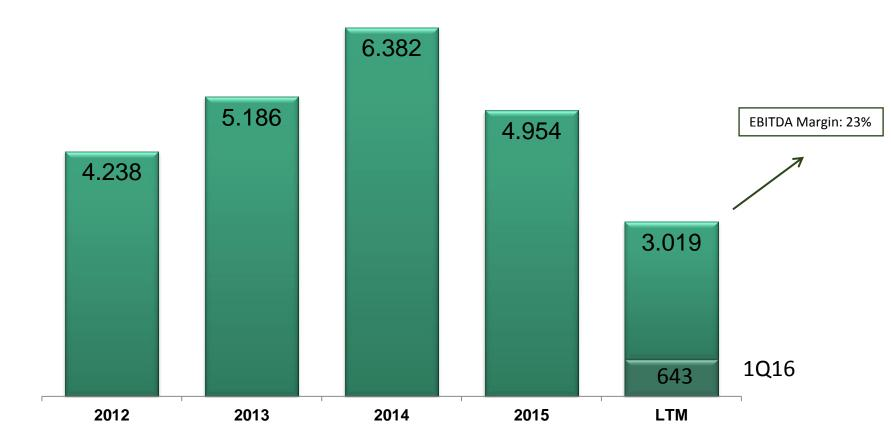
✓ Present in the Global Dow Index

CEMIG

Minas Gerais

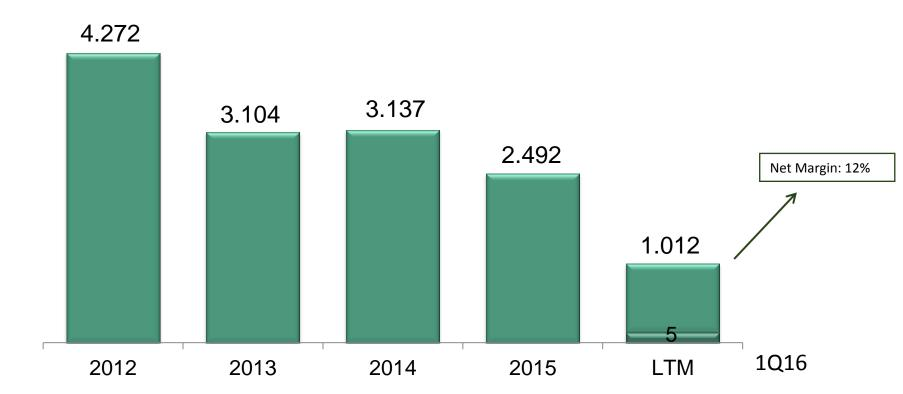


R\$ million

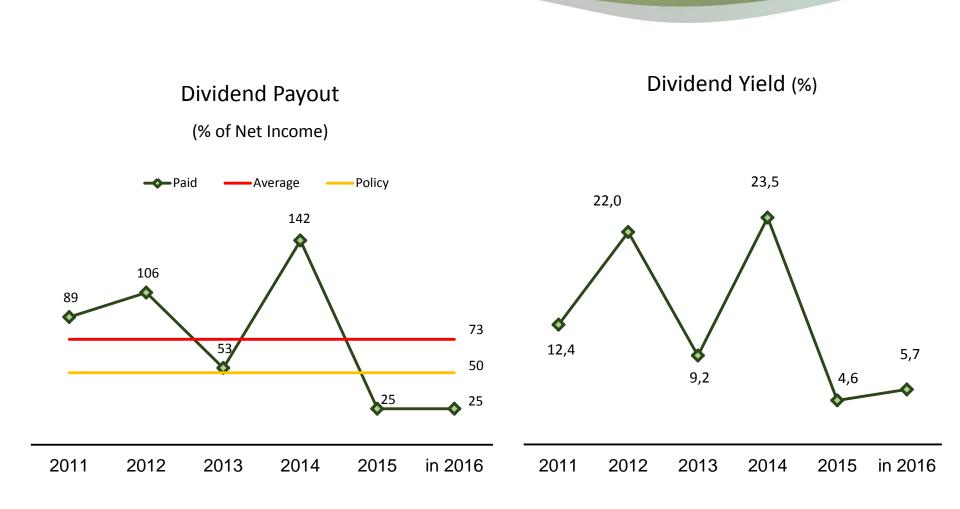


Net Income Continues to Expand

R\$ million



Attractive and Secure Dividend Payout





4.4x	Net debt to EBITDA

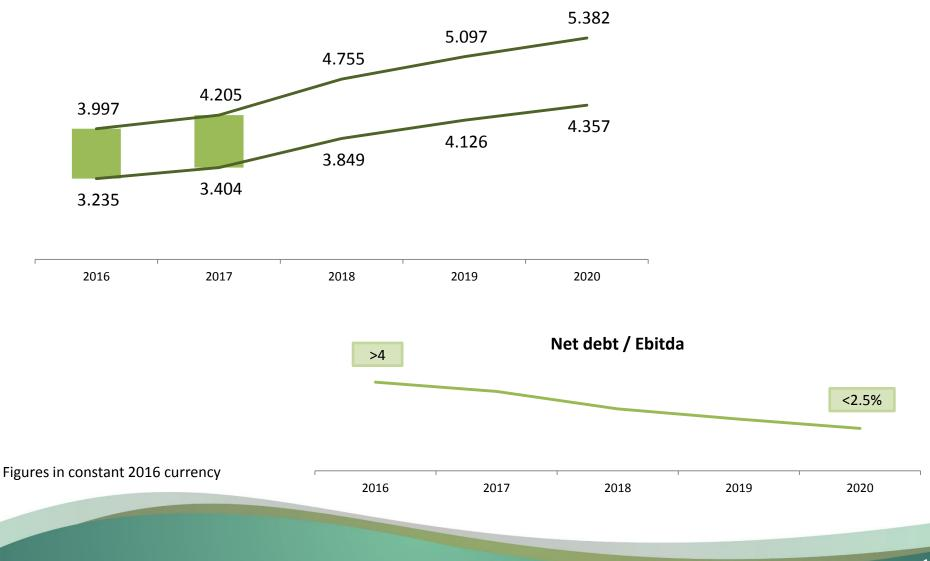
R\$2.1B	Cash on hand	

4.5	Net Revenue – 1Q16	
-----	--------------------	--

*Net of financial hedging

EBITDA Guidance – 2015/2019

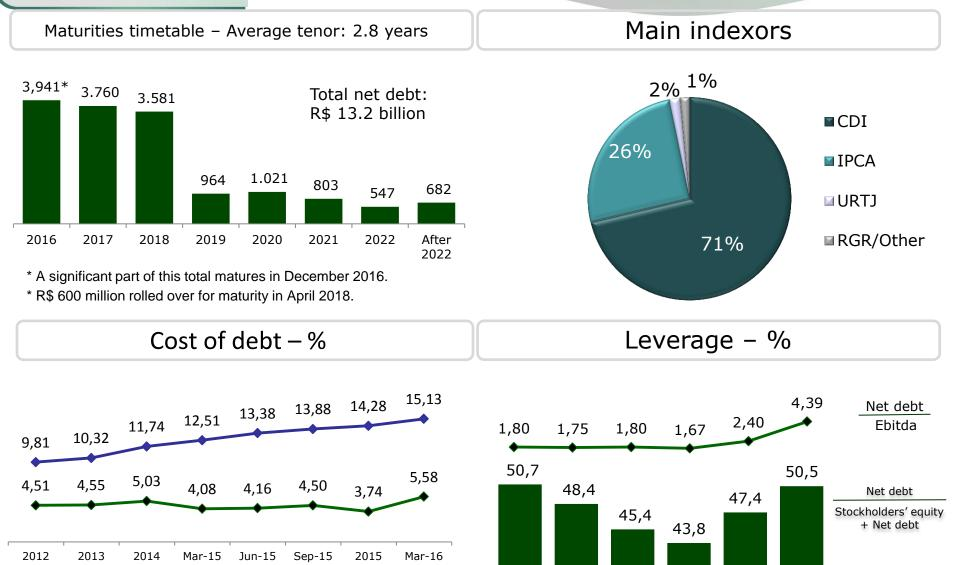




Cemig - consolidated debt profile



R\$ million



2014

Mar-15 Jun-15 Sep-15

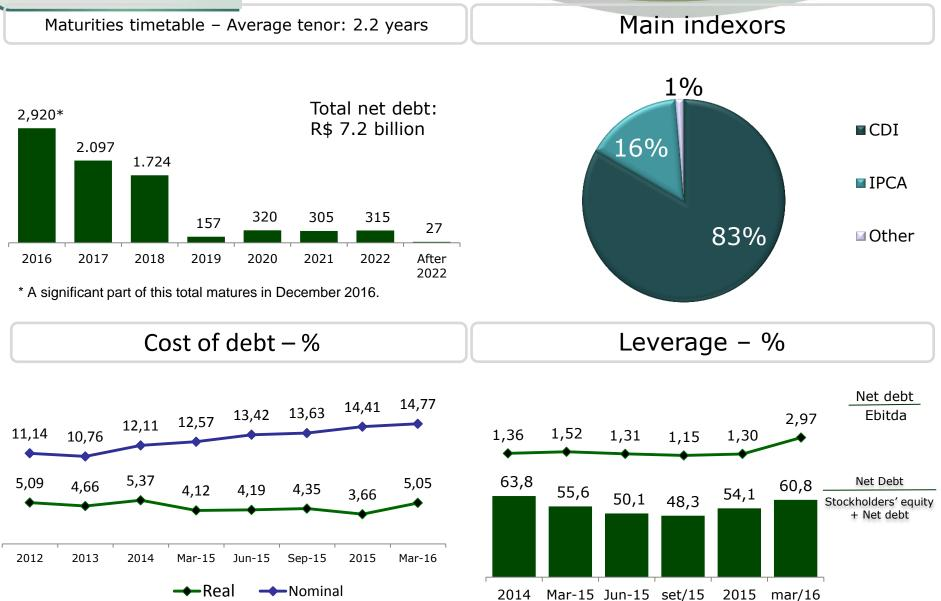
2015

Mar-16

Cemig GT – debt profile



R\$ million



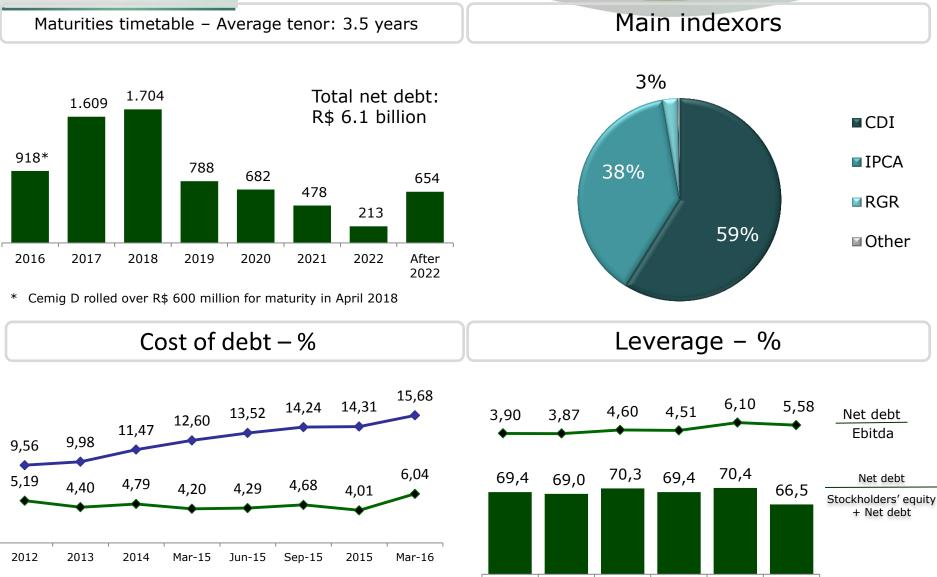
Cemig D – debt profile

---Real

Nominal

CEMIG

R\$ million



2014

Mar-15 Jun-15 Sep-15

2015

Mar-16

Superior credit capacity

In Mar 2016

Fitch Ratings			AA-(bra) C			Cei	emig H, Cemig GT and Cemig D							National Scale							
Investment Grade												Sp	eculat	tive Gra	nde						
AAA	AA+	AA	AA-	A+	А	A-	BBB+	BBB	BBB-	BB+	BB	BB-	B+	В	B-	CCC	СС	С	RD/D		
	M									mig H, Cemig GT and Cemig D mig H, Cemig GT and Cemig D							National Scale Global Scale				
			Grau	de In	vestim	ento								Gr	au Esp	peculat	ivo				
Aaa	Aa1	Aa2	Aa3	A1	A2	A3	Baa1	Baa2	Baa3	Ba1	Ba2	Ba3	B1	B2	B3	Caa1	Caa2	Caa3	Ca	С	
S] &1	[A] PO		DA] R'S)		orA 3B-		Cen Cerr	Ŭ	l, Ce	Ŭ				Ŭ		-	ition obal	al Scal	

	Grau de Investimento							Grau Especulativo													
AAA	AA+	AA	AA-	A+	А	A-	BBB+	BBB	BBB-	BB+	BB	BB-	B+	В	B-	CCC+	CCC	CCC-	CC	С	D

Solid fundamentals assured by excellent financial management, stable profitability, strong cash generation and robust corporate governance.



Leading power utility in Brazil

Powerful drivers fueling growth

Sound Balance Sheet

Consistent profitable track record

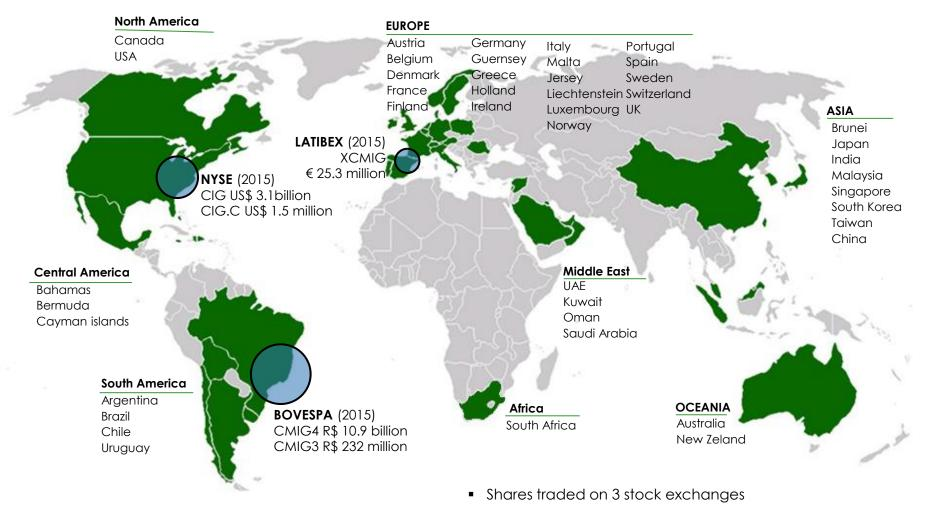
Strong Dividend Policy

World Leader in Sustainability

Strong shareholders base assures liquidity




Average daily trading volume of shares in 2015 **Bovespa**: R\$45.4 million **NYSE**: US\$12.4 million



Over 120,000 stockholders in more than 40 countries

The blend of shareholders provides long term perspective

- Our shareholder diversity provides a global business management vision focused on sustainability of the company's activities
- Listed in major stock exchanges

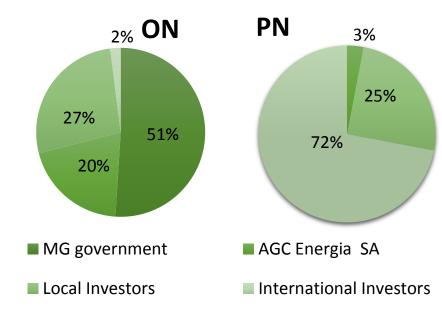


BOVESPA (Brazil) ,NYSE (USA) and LATIBEX (Spain)

Share nominal value = R\$5.00

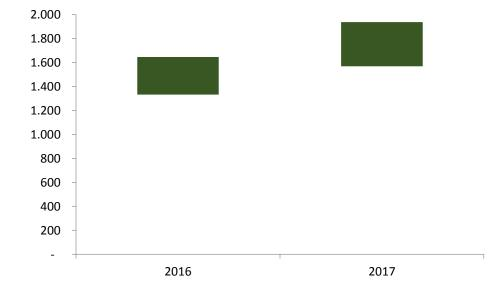
ADR outstanding approximately 22% of total shares and 34% of PN shares 1 ADR = 1 share in Bovespa ON shares have voting rights





CEMIG GT - Ebitda Guidance – 2016/2017



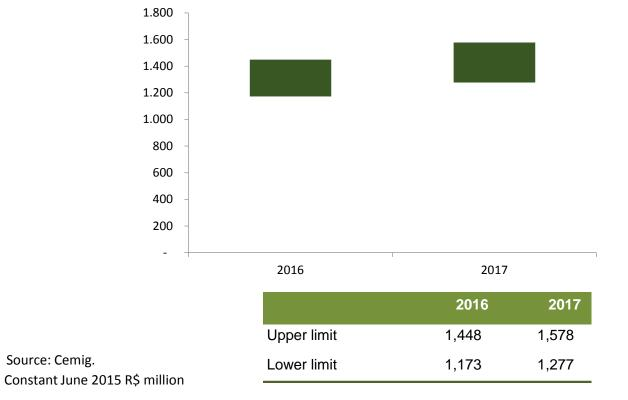


		2016	2017
	Upper limit	1,646	1,937
Source: Cemig. Figures in constant 2016 currency	Lower limit	1,333	1,568

23

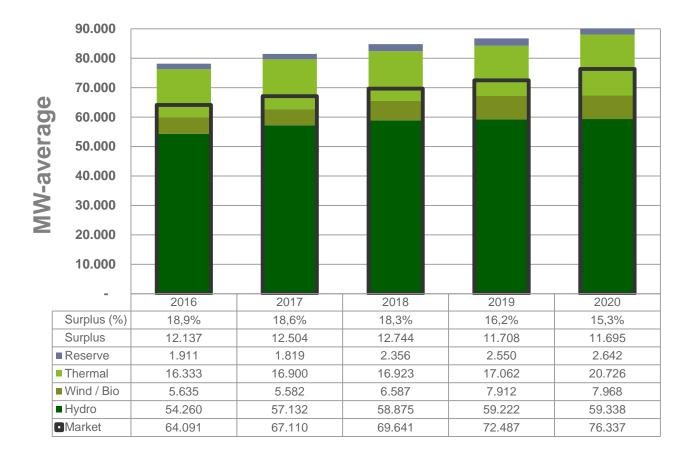
CEMIG D - Ebitda Guidance – 2016/2017





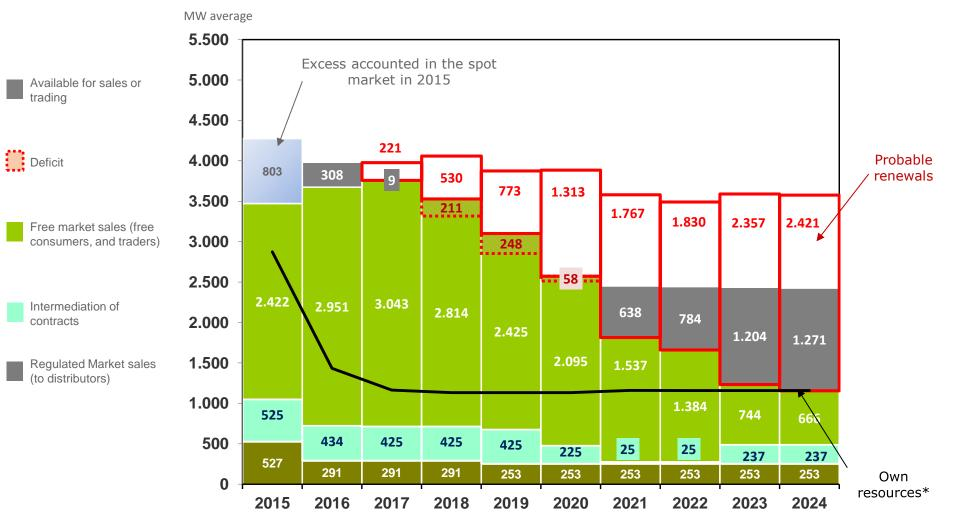
24

Brazilian National Grid: projections made in 2015 for 2015 –19



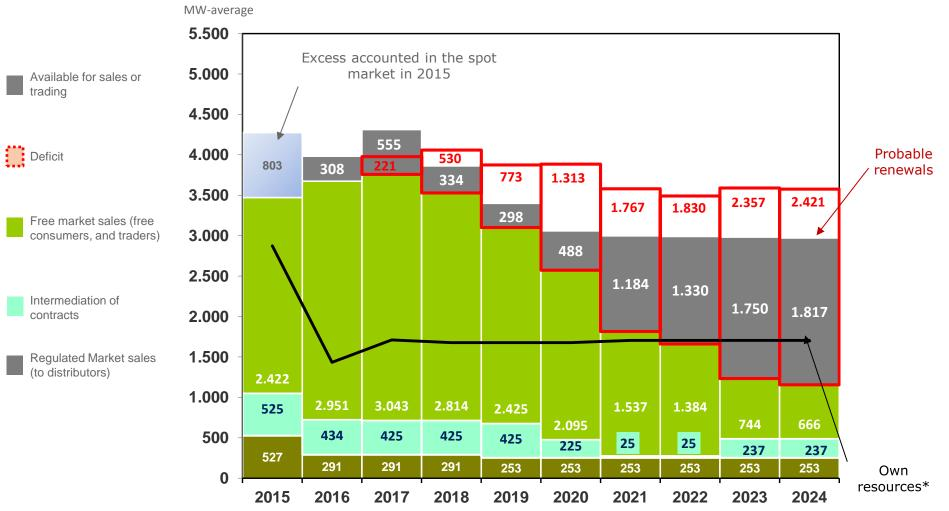
Source: **PMO (Monthly Operation Program), May 2016.** Analysis made by Cemig considering a GDP growth rate forecast of 1.36% in the 2016-2020 period (1st four-month revision, 2016). Information provided from May to December during the first year.

Cemig GT: Supply/demand



(*) Assumes exclusion of the Hydroelectric Plants of which the first or second concession periods expire in coming years; and supply availability from SPV within Cemig's holding company.

Cemig GT: Supply/demand



(*) Assumes exclusion of hydroelectric plants with first or second concession contracts expiring in the coming years; and supply availability from SPV within Cemig's holding company. It also assumes the renewal of concessions of *Jaguara*, *São Simão* and *Miranda*, treated as per Provisional Measure 688 ('PM 688').

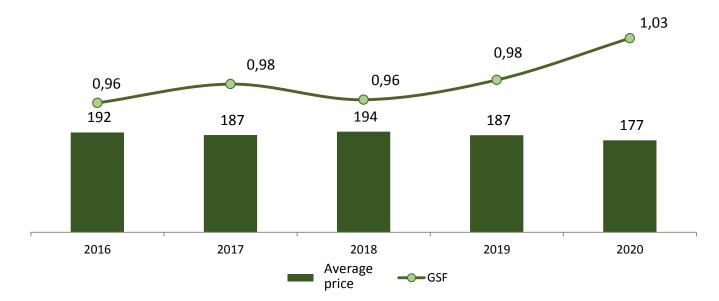
Cemig GT: Supply/demand



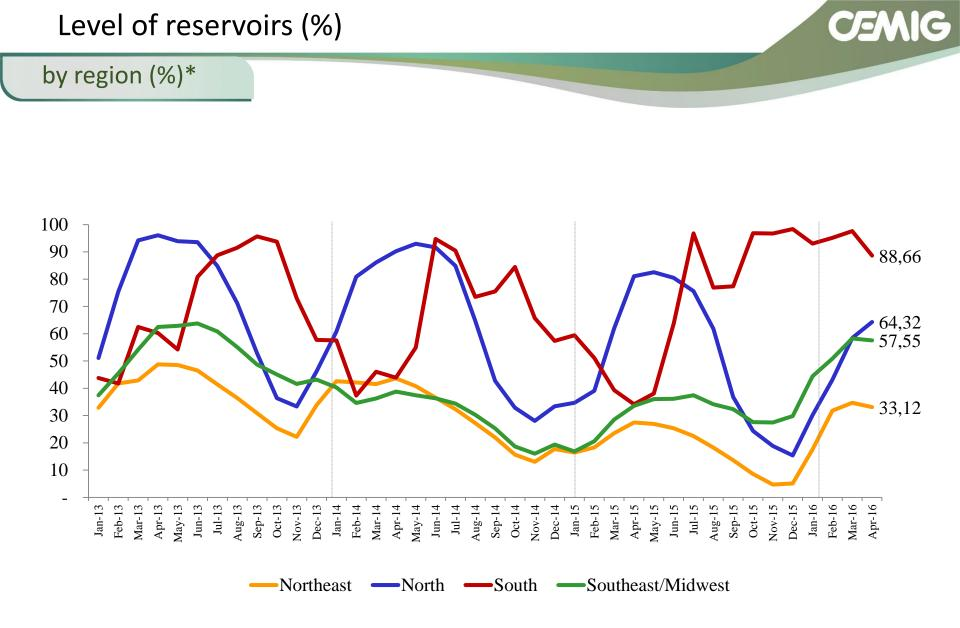
	2016	2017	2018	2019	2020	2021	2022	2023	2024
Own generation	1,438	1,050	1,018	1,018	1,017	1,016	1,014	1,014	1,014
Availability from SPV	10	128	128	128	128	156	156	156	156
Purchased	2,102	2,165	1,748	1,285	1,145	1,256	1,250	1,031	1,021
Total supply:	3,550	3,343	2,893	2,431	2,290	2,428	2,421	2,201	2,191
Sales: Free Market	2,951	3,043	2,814	2,425	2,095	1,537	1,384	744	666
Sales: Regulated Market	291	291	291	253	253	253	253	253	253
Total demand:	3,242	3,334	3,105	2,678	2,348	1,790	1,637	997	919
Balance available	308	9	-211	-248	-58	638	784	1,204	1,271
Hydroelectric supply As per MP 688	0	546	546	546	546	546	546	546	546
Balance available	308	555	334	298	488	1,184	1,330	1,750	1,817

Position as of March 31, 2016

Average prices and the GSF (Generation Scaling Factor)

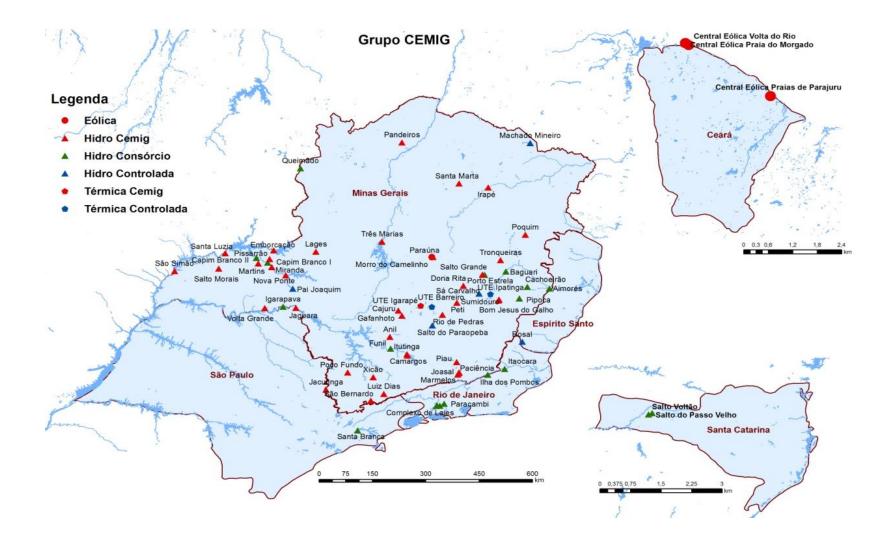


Source: Cemig. Figures in constant 2016 currency

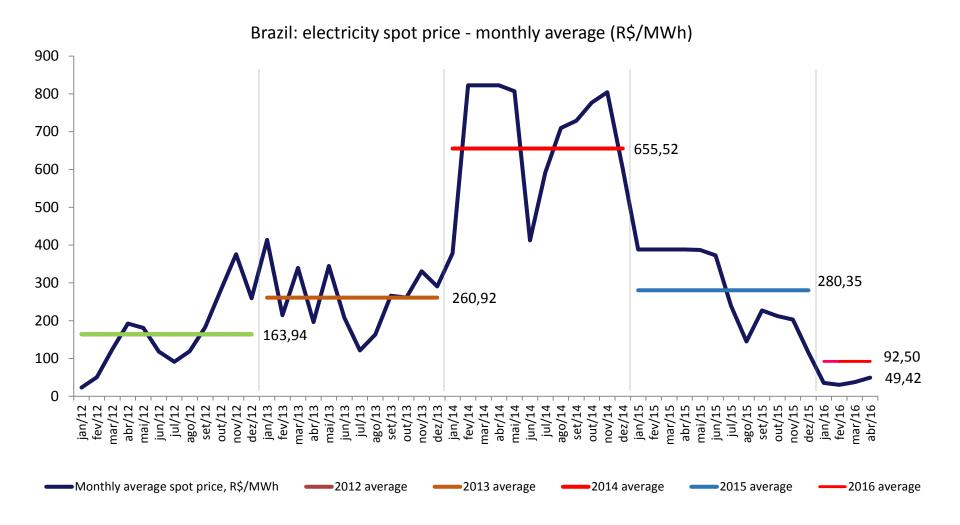


Minas Gerais state - Main Rivers and Plant









Contracts maturing of generation plants



2nd maturity:

#	Туре	Plant	Plant Expiry of Insta concession capacit		Assured energy (average MW)	Historic cost 09.30.2015	Deemed Cost 09.30.2015
1	HPP	Volta Grande	Feb/2017	380	229		
		TOTAL 2nd renev	val	380	229		

1st maturity:

#	Туре	Plant	Expiry of concession	Installed capacity (MW)	Assured energy (average MW)	
1	HPP	São Simão	Jan/2015	1,710	1,281	
2	HPP	Jaguara	Aug/2013	424	336	
3	HPP	Miranda	Dec/2016	408	202	
TOTAL 1st renewal			2,542	1,819		

Cemig GT won Lot D in the Auction held in November 2015



Concession Grant Fee: total of R\$ 2.26 billion

✓ 1st tranche (65%): January 4, 2016 − R\$ 1.47 billion

- ✓ 2nd tranche (35%): in up to 180 days R\$ 779 million
- Total of 18 plants with installed capacity of of 699.57 MW (Assured energy 421.3 MW)
 - ✓ 100% of the physical offtake guarantee to go to the Regulated Market from January 1 to December 31, 2016;
 - ✓ as from January 1, 2017 this reduces to 70%.
- Revenue received by Cemig GT for provision of the service:
 R\$ 498.6 million/year
 - ✓ Comprises: Fee for Management of Generation Assets ('GAG'); and Yield on Concession Grant Fee ('RBO').
- Cemig further expects to receive payment for its electricity generation assets not yet amortized or not depreciated.

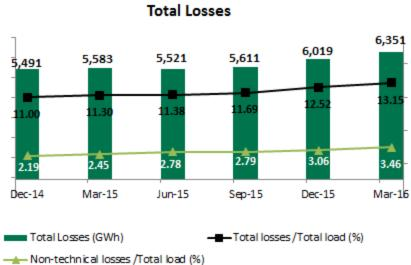
Plant	Installed capacity (MW)	Assured energy (MW)	
Três Marias	396,0	239,0	
Salto Grande	102,0	75,0	
Itutinga	52,0	28,0	
Camargos	46,0	21,0	
Piau	18,0	13,5	
Gafanhoto	14,0	6,7	
Peti	9,4	6,2	
Tronqueiras	8,5	3,4	
Joasal	8,4	5,2	
Martins	7,7	1,8	
Cajuru	7,2	3,7	
Ervália	7,0	3,0	
Neblina	6,5	4,7	
Coronel Domiciano	5,0	3,6	
Paciência	4,1	2,4	
Marmelos	4,0	2,7	
Dona Rita	2,4	1,0	
Sinceridade	1,4	0,4	
Total	699,6	421,3	

Contracts maturing of transmission facilities

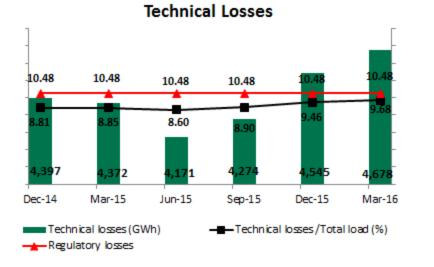


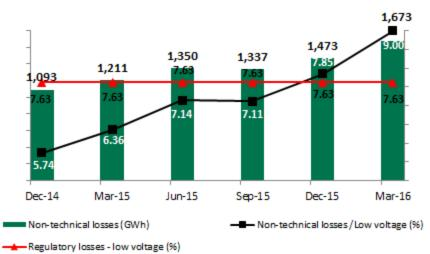
#	Plant	Location	Expiry of concession						
	TBE								
1	EBTE – LT Juína-Brasnorte	Mato Grosso	out/38						
2	ETEP – LT Tucuruí – Vila do Conde	Pará	jun/31						
3	ENTE – LTs Tucuruí – Marabá – Açailândia	Pará/Maranhão	dez/32						
4	ERTE – LT Vila do Conde – Santa Maria	Pará	dez/32						
5	EATE – LT Tucuruí – Presidente Dutra	Pará	jun/31						
6	ECTE – LT Campos Novos – Blumenau	Santa Catarina	nov/30						
7	STC – LT Barra Grande	Santa Catarina	jun/36						
8	Lumitrans – LT Machadinho	Santa Catarina	jul/34						
9	ESDE – LT Barbacena2-Juiz de Fora 1 (Projeto em andamento)	Minas Gerais	nov/39						
Taesa									
10	TSN	Goiás/ Bahia	dez/30						
11	Munirah	Bahia	fev/34						
12	Gtesa	Pernambuco/ Paraíba	jan/32						
13	Patesa	Rio Grande do Norte	dez/32						
14	NVT	Maranhão/Distrito Federal	dez/30						
15	ETAU	Santa Catarina/Rio G. do Sul	dez/32						
16	ETEO	São Paulo	mai/30						
17	Brasnorte	Mato Grosso	mar/38						
18	STE	Rio Grande do Sul	dez/32						
19	ATE	Paraná/São Paulo	fev/34						
20	ATE II	Tocantins/Piauí/Bahia	mar/35						
21	ATE III	Tocantins/Pará	mar/36						
22	São Gotardo (Projeto em andamento)	Minas Gerais	ago/42						
	Others								
23	Transchile – LT Charrua – Nueva Temuco	Chile	mai/28						
24	Centroeste de Minas – LT Furnas – Pimenta	Minas Gerais	mar/35						
25	Rede Básica	Minas Gerais	jul/15						
26	Sub-Estação – SE Itajubá – 3	Minas Gerais	out/30						
27	Transleste – LT Irapé – Montes Claros	Minas Gerais	fev/34						
28	Transudeste – LT Itutinga – Juiz de Fora	Minas Gerais	mar/35						
29	Transirapé – LT Irapé – Araçuaí	Minas Gerais	mar/35						





Non-technical losses / Total low voltage market







Investor Relations Phone Number: (55-31) 3506-5024 Fax: (55-31) 3506-5025 Email: ri@cemig.com.br Website: http://ri.cemig.com.br

