

DISCLAIMER





Some statements and estimates in this material may represent expectations about future events or results that involve risks and uncertainties known and unknown. There is no guarantee that the events or results referred to in these expectations will occur.

These expectations are based on present assumptions and analyses from the viewpoint of our management, based on their experience, the macroeconomic environment, market conditions in the energy sector and our expected future results, many of which are not under Cemig's control.

Important factors that can lead to significant differences between actual results and projections about future events or results include Cemig's business strategy, Brazilian and international economic conditions, technology, Cemig's financial strategy, changes in the energy sector, hydrological conditions, conditions in the financial markets, uncertainty regarding future results of operations, plans and objectives as well as other factors. Because of these and other factors, our actual results may differ significantly from those indicated in or implied by these statements.

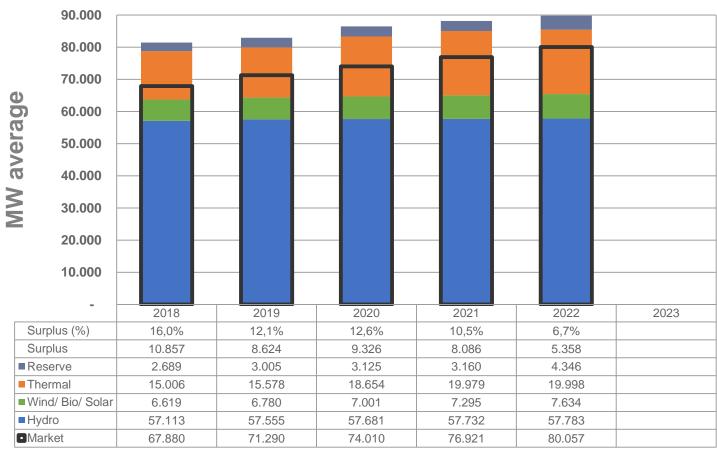
The information and opinions contained herein should not be understood as a recommendation to potential investors and no investment decision should be based on the truthfulness, or completeness as of the date hereof of this information or these opinions. None of Cemig's professionals nor any of their related parties or representatives shall have any liability for any losses that may result from the use of the content of this presentation.

To evaluate the risks and uncertainties as they relate to Cemig, and to obtain additional information about factors that could lead to different results from those estimated by Cemig, please consult the section on Risk Factors included in our Formulário de Referência filed with the Brazilian Securities Commission – CVM, and in Form 20-F filed with the U.S. Securities and Exchange Commission – SEC.

In this material, financial amounts are in **R\$ million (R\$ mn)** unless otherwise stated. Financial data reflect the adoption of IFRS



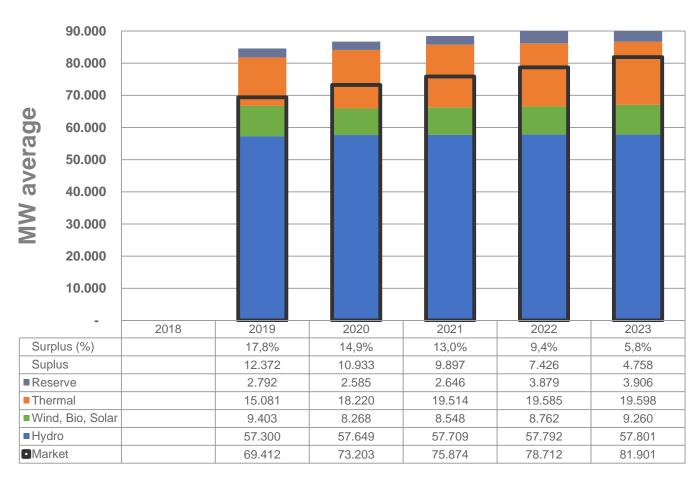
Sources and Uses of supply -Brazilian National Grid



Source: May 2018 monthly operational survey (PMO) (includes contracting of Angra III as reserve energy from Jan. 2022).



Sources and Uses of supply -Brazilian National Grid



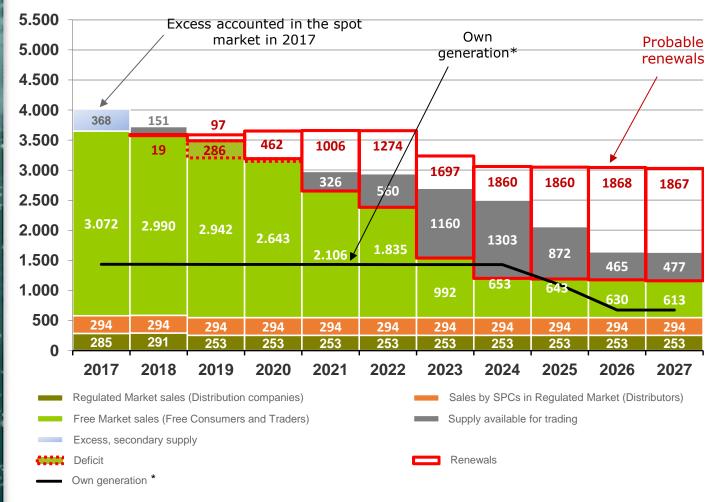
Source: May 2019 monthly operational survey (PMO).



WHILE THE

Cemig GT: Supply and demand





^(*) Includes total availability of supply from the SPCs of Cemig GT, and non-representation of intermediation of contracts. In 2017, the amounts shown are verified, including effect of the GSF on own physical offtake guarantee.

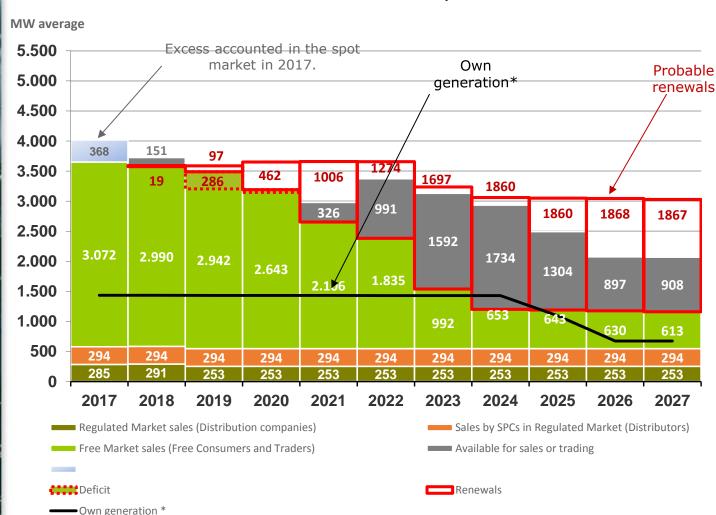




We as the thin

Cemig GT: Supply and demand

2018 after purchase auctions

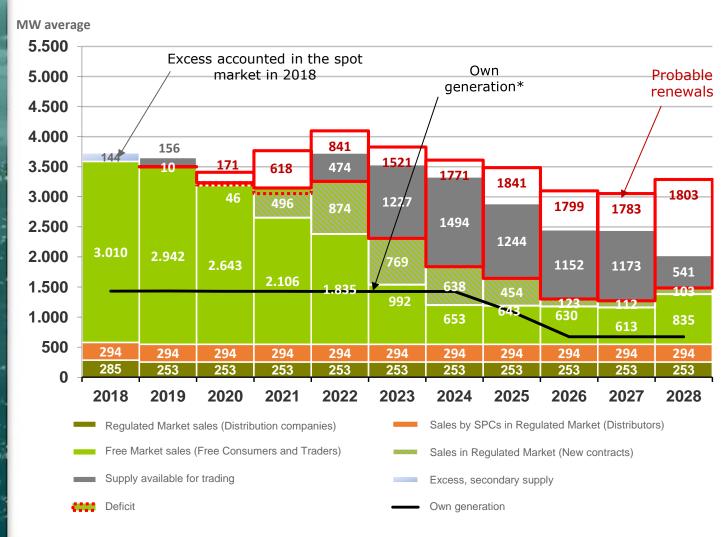


^(*) Includes total availability of supply from the SPCs of Cemig GT, and non-representation of intermediation of contracts. In 2017, the amounts shown are verified, including the effect of the GSF on own physical offtake guarantee.



M. of the the

Cemig GT: Supply and demand



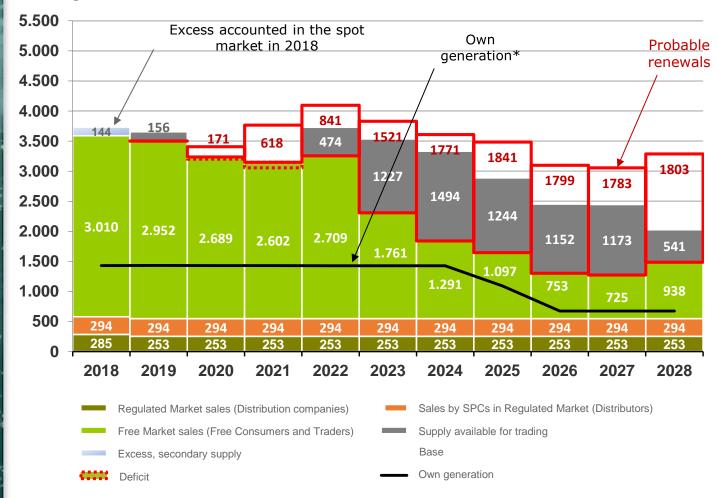
^(*) Includes total availability of supply from the SPCs of Cemig GT, and non-representation of the intermediation of contracts. In 2018, the amounts shown are verified, including the effect of the GSF on own physical offtake guarantee.



off a flat flat

Cemig GT: Supply and demand





^(*) Based on total availability of energy from the SPCs of Cemig GT, and non-representation of the intermediation of contracts. In 2018, the amounts shown are verified, including effect of the GSF on own physical offtake guarantee.







Cemig GT: Supply and demand

	2019	2020	2021	2022	2023	2024	2025	2026	2027	2028
Own generation	1,015	1,011	1,010	1,009	1,009	1,008	674	256	256	256
Own generation SPI	418	418	418	418	418	418	418	418	418	418
Bought	2,146	1,693	1,558	2,243	2,064	1,873	1,768	1,768	1,762	1,344
Total supply	3,578	3,121	2,986	3,670	3,490	3,299	2,859	2,441	2,435	2,017
Sales: Free Market	2,952	2,689	2,602	2,709	1,761	1,291	1,097	753	725	938
Sales: Regulated Market	547	547	547	547	547	547	547	547	547	547
Total demand:	3,499	3,236	3,149	3,256	2,308	1,838	1,644	1,300	1,273	1,485
Balance available	98	-97	-147	430	1,211	1,503	1,256	1,181	1,203	572

Position as of May 14, 2019





Investor Relations

Tel: +55 (31) 3506-5024

ri@cemig.com.br

http://ri.cemig.com.br