# OUR ENERGY TRANSF RMS

# ACCELERATING CEMIG'S VALUE CREATION AND TRANSFORMATION

# Disclaimer

Some statements and estimates in this material may represent expectations about future events or results that involve risks and uncertainties known and unknown. There is no guarantee that the events or results referred to in these expectations will occur.

2

These expectations are based on present assumptions and analyses from the viewpoint of our management, based on their experience, the macroeconomic environment, market conditions in the energy sector and our expected future results, many of which are not under Cemig's control.

Important factors that can lead to significant differences between actual results and projections about future events or results include Cemig's business strategy, Brazilian and international economic conditions, technology, Cemig's financial strategy, changes in the energy sector, hydrological conditions, conditions in the financial markets, uncertainty regarding future results of operations, plans and objectives as well as other factors. Because of these and other factors, our actual results may differ significantly from those indicated in or implied by these statements.

The information and opinions contained herein should not be understood as a recommendation to potential investors and no investment decision should be based on the truthfulness, or completeness as of the date hereof of this information or these opinions. None of Cemig's professionals nor any of their related parties or representatives shall have any liability for any losses that may result from the use of the content of this presentation.

To evaluate the risks and uncertainties as they relate to Cemig, and to obtain additional information about factors that could lead to different results from those estimated by Cemig, please consult the section on Risk Factors included in our Formulário de Referência filed with the Brazilian Securities Commission – CVM, and in Form 20-F filed with the U.S. Securities and Exchange Commission – SEC.

In this material, financial amounts are in **R\$ million (R\$ mn)** unless otherwise stated. Financial data reflect the adoption of IFRS



# OVERVIEW

## **CEMIG – Largest integrated utility**





### **CEMIG in Numbers**

Integrated portfolio making it possible to capture synergies and reduce risks



- 5,017 km
- 47 substations
- 21.68% stake in TAESA's RAP

#### Distribution

- >9.0 million customers
- Area size of Spain
- 774 municipalities
- 558,031 km Grid
- Retail largest distribution company

#### Trading

5

- Highest power trading
- 15% of market share
- More than 4,500 free clients



#### **Natural Gas**

- >82.000 customers
- 46 municipalities
- 2.8 million m<sup>3</sup>
  Average daily volume

### **CEMIG** at a Glance

### Shareholder structure - Based in State of Minas Gerais

| MINAS GERAIS          |                 | BNDES                 | 5 PAR          | FIA Din               | âmica           | OUTF                  | ROS             |
|-----------------------|-----------------|-----------------------|----------------|-----------------------|-----------------|-----------------------|-----------------|
| 50.97% ON<br>0.00% PN | Total<br>17.04% | 11.14% ON<br>0.00% PN | Total<br>3.73% | 32.00% ON<br>7.98% PN | Total<br>16.01% | 5.89% ON<br>92.02% PN | Total<br>63.22% |
|                       |                 |                       | CEA            | AIG                   |                 |                       | Mar/23          |

#### Among the most liquid stocks in Brazil's electricity sector

- Listed on New York, São Paulo and Madrid
- More than 240,000 shareholders in 36 countries
- Average daily trading volume in 2022
  R\$130.0 mn in B3 and US\$15.2mn (R\$79.5 mn) in NYSE

#### Solid dividend policy

- Payout 50%
- The minimum annual dividend guaranteed to the preferred shares – R\$0,50/share

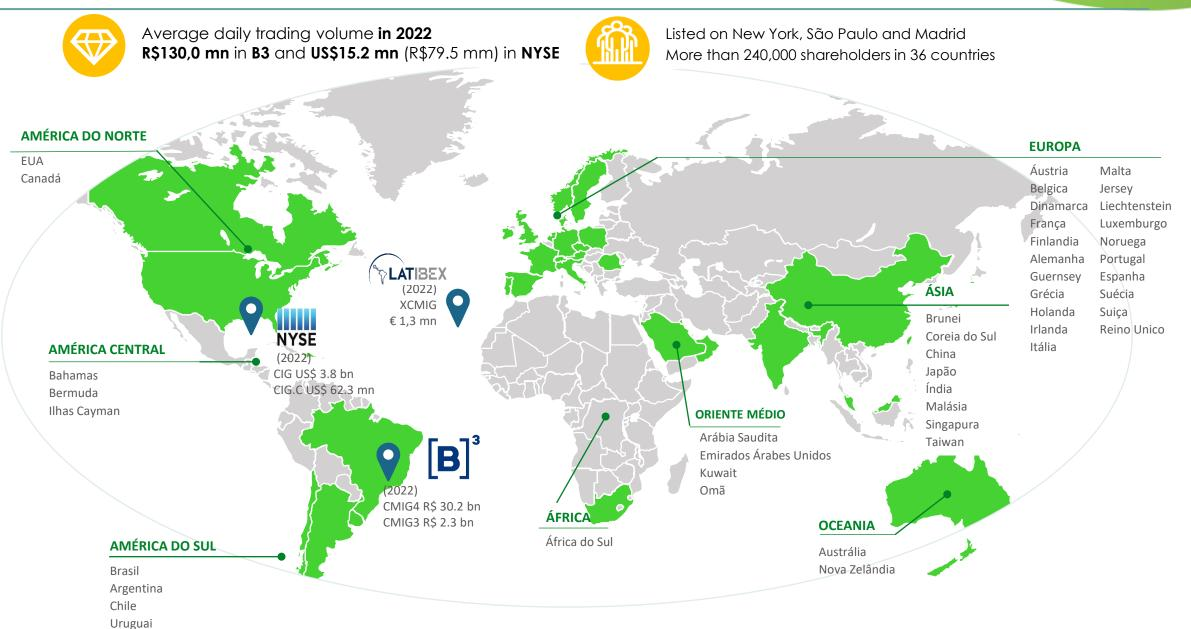


#### Best-in-Class Corporate Governance

Board of Directors - eleven members

- Ten members have the characteristics of an Independent Board Member, by the criteria adopted by the Dow Jones Sustainability Indexes (DJSI) / nine by IBGC
- Present for 23 years in the Dow Jones Sustainability Index (the only company in the sector in Latin America) and main indexes (ISEE, ICO2, IGCX, among others)

### Strong shareholders base assures liquidity



7

NOSSA ENERGIA, SUA EORO

Focus on Minas Gerais State



# **STRATEGY**

### INVESTMENTS FOCUSED ON MINAS GERAIS, SEEKING MAXIMIZATION OF RESULTS THROUGH SUSTAINABLE MANAGEMENT



# Appropriate allocation of capital

# New approach to capital allocation

Investment outside Minas R\$ 34.1 billion\* in minority stockholdings, without control, and without adequate return.



Low investment in the regulated businesses – averaging 1.0 billion/year (in 2014-2019)



\* Updated by IPCA+6% (Dec/22): dividends received, asset disposals and valuation

## Divestments – recovering cash of R\$ 6.5 billion\* Investments in Minas R\$ 2.76 billion/year (7x more than in 2009–18)

2019 - 2022



#### Market valuation R\$ 28.2 billion

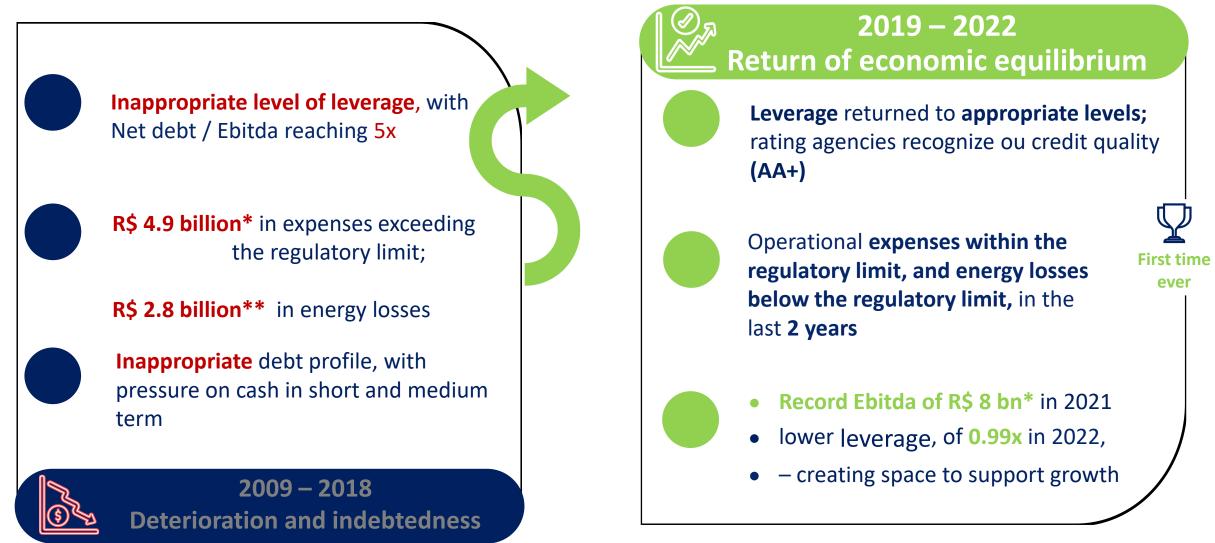
At Dec. 2022:

Up 180% from September 2018,

- 2.2x appreciation of the IEE index,
- 5.8x appreciation of the Ibovespa)

# Appropriate allocation of capital

### **Greater financial health, and efficiency**



\* Historic values

## Divestiment, simplification of stockholding structure

- **R\$ 2.1 billion** cash inflow from divestments since 2019
- R\$ 1.9 billion of cash injections avoided (in the investees divested)
- R\$ 1.1 billion in tax credits





- Guarantees reduced
- PPA released
- Cash preserved (no cash injections)

Disposals completed: Light, Renova, Santo Antônio, Ativas, Axxiom, Retiro Baixo e Baguari

## **Private Sector Mindset - Key for change**

#### Selection of leadership



#### Selection through headhunter program

- ✓ Executive Board all members selected by headhunter
  - ✓ 13 of 15 from the market
- $\checkmark$  New hiring model approved by the Board of Directors
  - Renewal of leadership roles 40% may come from the market

#### **New Career and Salary Plan**



#### Internal mobility - focus on talent retention

- New Model of Career Management; valuing meritocracy
- $\checkmark$  Flexibility of internal movement within the company

# Simplification of the contracting and procurement process



#### Adequacy in the hiring process

#### Agility in decision making

 More digital, more reliable, more efficient and cheaper

12

 Omnichannel: integration of customer service channels (IBM)



CEMIG reaffirms its **commitment** to sustainability through practices of **environmental conservation**, **social responsibility** and **corporate governance** 

### ENVIRONMENTAL PRACTICES

Proactive implementation of best environmental practices



#### **SOCIAL WELLBEING**

14

Action to enable social development through directed initiatives

### CORPORATE GOVERNANCE

Corporate governance model led by transparency and equity

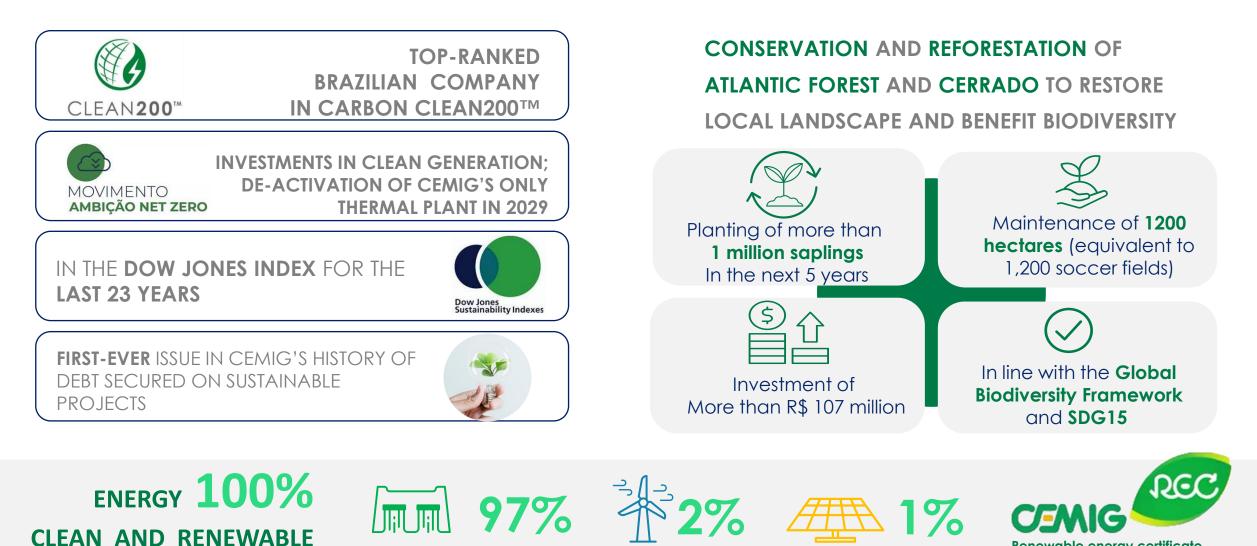


Esg

**Renewable energy certificate** 

15

#### Initiatives ratify Cemig's commitment to being sustainable



# Other programs

CEANG NOSSA ENERGIA, SUA FORÇA



### LOW INCOME TARIFF

- 1,187,000 families benefited
- Number of beneficiaries increased by more than 100% from 2018 to 2022
- Inclusion of a total population equal to that of Belo Horizonte
- Families inscribed save an average of R\$ 56.00 per month\* on their energy bills

### ENERGIA LEGAL program

- Regularize supply in poor communities
- Greater safety for the population
  - lower non-technical losses
  - increased quality of supply
- 240,000 families benefited by 2027, for investment of ~R\$ 1 billion



#### MINAS LED program

**490 municipalities** participating

16

- More than 120,000 public lighting points will be replaced
- Investment of R\$ 103 million

\* Based on average ticket for Cemig low-voltage supply – 132 kWh (R\$ 103.88).

Consolidation of a progressive organizational culture, creating a secure, meritocratic, diverse and inclusive environment, enabling sustainable enterprise results

#### CULTURE THAT VALUES THE CLIENT

Client satisfaction as principal factor directing the organization's culture



# CULTURE OF **EXCELLENCE**

17

Inspirational leadership, high-performance teams, meritocracy and excellent results

### **Presence in Major Sustainability Indexes**



Considered as "medium risk" by **Sustainalytics** 

Dow Jones Sustainability Indices

in collaboration with 🕮 AM

Cemig is part of B3's ICO2 Carbon Efficient Index portfolio

"Prime" rating, with maximum score in Eco-Efficiency

Bronze classification in Standard & Poor's sustainability ranking. Top 10% performance of companies in the electrical sector evaluated

18

Cemig ranks 37th - and 2nd best among Brazilian companies in the Top 100 Green Utilities Ranking based on carbon emissions and renewable energy

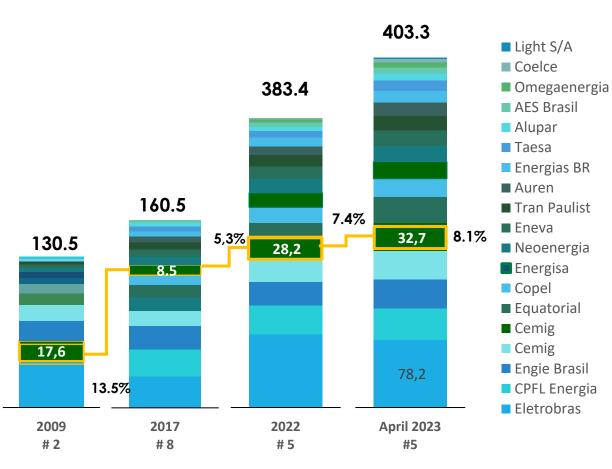
NOSSA ENERGIA, SUA FORCA

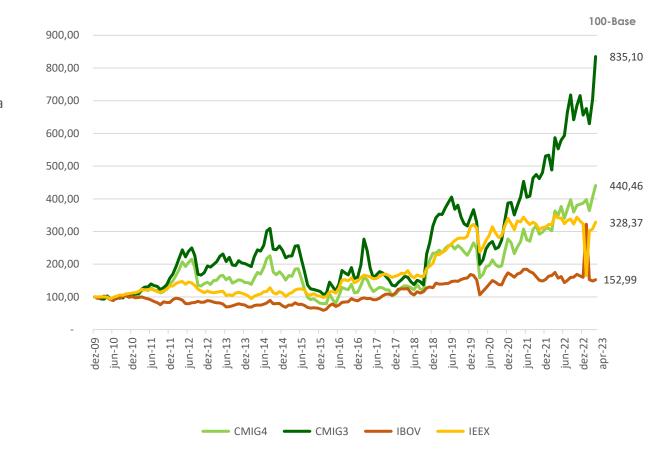


### **CEMIG - Recovery of representativeness in the sector**

#### Market Cap

Electric sector (R\$ bn)





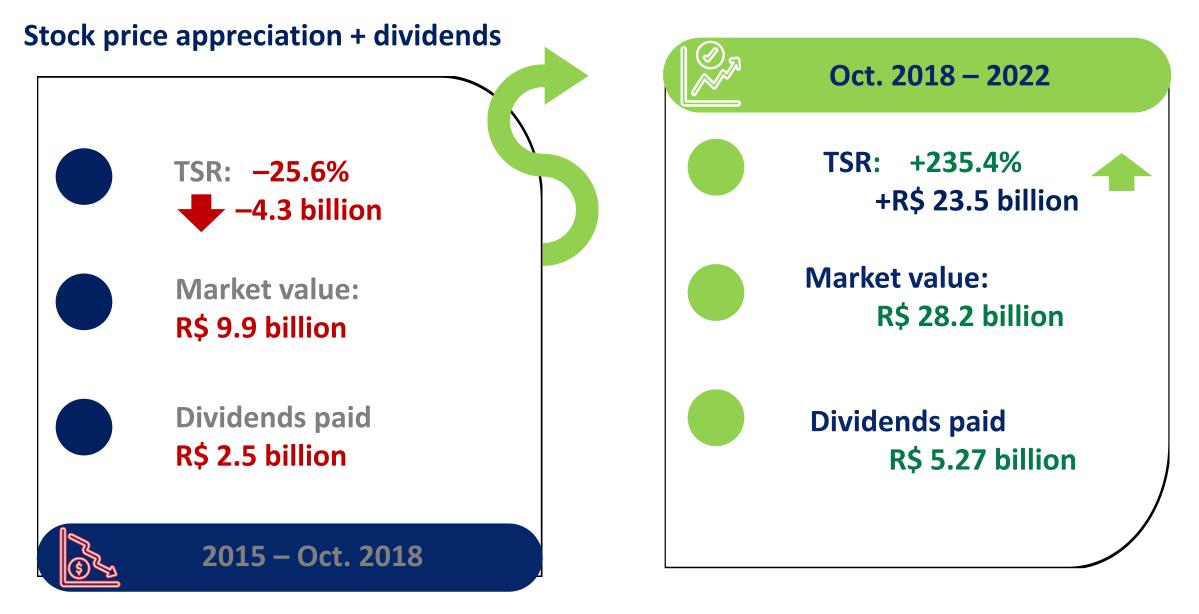
20

Cemig position in the ranking

#### **Stock Evolution**

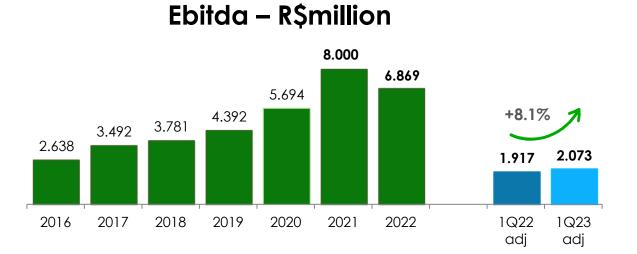
### **Return to the shareholders**



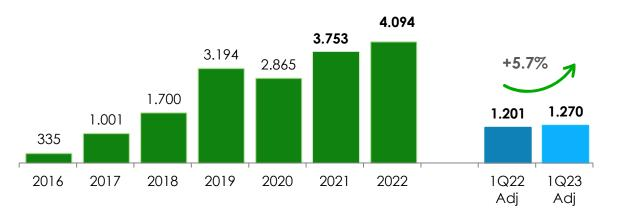


### **Cash generation**

CEA



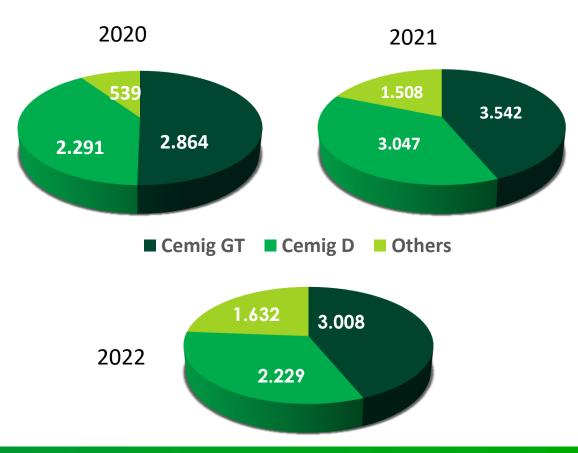
Net Income – R\$million



#### **Diversified**

Low Risk Business Portfolio Most of the revenues are inflation protected

#### Breakdown of Ebitda (IFRS)



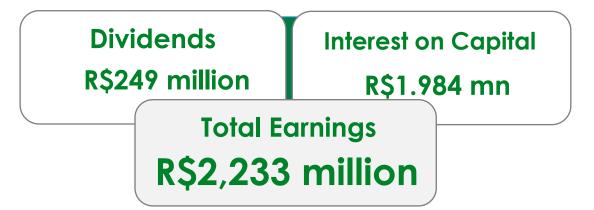
# Solid dividend policy

Shareholder remuneration is among the highest in the industry.

Our dividend policy, **payout de 50%**, provides adequate remuneration to our

shareholders and allows us to execute our **Investment Plan** 

Shareholder remuneration in 2022





23



For more details about record date, ex-dividend date, values per share, visit the IR website DIVIDENDS - CEMIG RI

# Best ratings in CEMIG's history

#### **Upgrades** of Cemig's ratings reflect

• reduction of leverage and improved operational performance

|                      |      |     | Investment Grade |    |     |    |   |    |      | Speculative grade |      |     |      |     |    |      |    |      |  |
|----------------------|------|-----|------------------|----|-----|----|---|----|------|-------------------|------|-----|------|-----|----|------|----|------|--|
| <b>Fitch</b> Ratings |      | AAA | AA+              | AA | AA- | A+ | А | A- | BBB+ | BBB               | BBB- | BB+ | BB   | BB- | B+ | В    | B- | CCC+ |  |
|                      | 2009 |     |                  |    |     |    |   |    |      |                   |      |     |      |     |    |      |    |      |  |
|                      | 2018 |     |                  |    |     |    |   |    |      |                   |      |     |      |     |    | Bond |    |      |  |
|                      | 2022 |     |                  |    |     |    |   |    |      |                   |      |     | Bond |     |    |      |    |      |  |

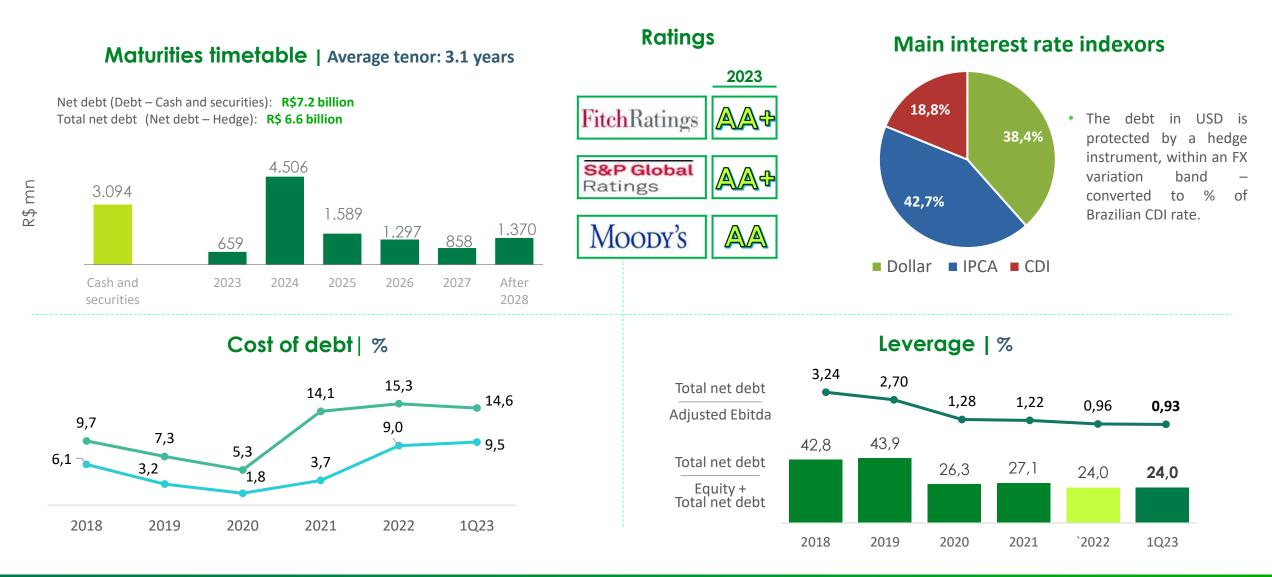
|                 |      | Investment Grade |     |    |     |    |   |    |      |     | Speculative grade |     |    |      |    |      |    |     |  |
|-----------------|------|------------------|-----|----|-----|----|---|----|------|-----|-------------------|-----|----|------|----|------|----|-----|--|
| CTANDADD        |      | AAA              | AA+ | AA | AA- | A+ | А | A- | BBB+ | BBB | BBB-              | BB+ | BB | BB-  | B+ | В    | B- | CCC |  |
| <u>SIANDARD</u> | 2009 |                  |     |    |     |    |   |    |      |     |                   |     |    |      |    |      |    |     |  |
| &POOR'S         | 2018 |                  |     |    |     |    |   |    |      |     |                   |     |    |      |    | Bond |    |     |  |
|                 | 2022 |                  |     |    |     |    |   |    |      |     |                   |     |    | Bond |    |      |    |     |  |

|         |      | Investment Grade |     |    |     |    |   |    |      |     | Speculative grade |     |     |     |    |    |    |      |  |
|---------|------|------------------|-----|----|-----|----|---|----|------|-----|-------------------|-----|-----|-----|----|----|----|------|--|
| Moody's |      | AAA              | AA+ | AA | AA- | A+ | А | A- | BBB+ | BBB | BBB-              | Bal | Ba2 | Ba3 | B1 | B2 | B3 | Caal |  |
|         | 2009 |                  |     |    |     |    |   |    |      |     |                   |     |     |     |    |    |    |      |  |
|         | 2018 |                  |     |    |     |    |   |    |      |     |                   |     |     |     |    |    |    |      |  |
|         | 2022 |                  |     |    |     |    |   |    |      |     |                   |     |     |     |    |    |    |      |  |

Brazilian scale GI

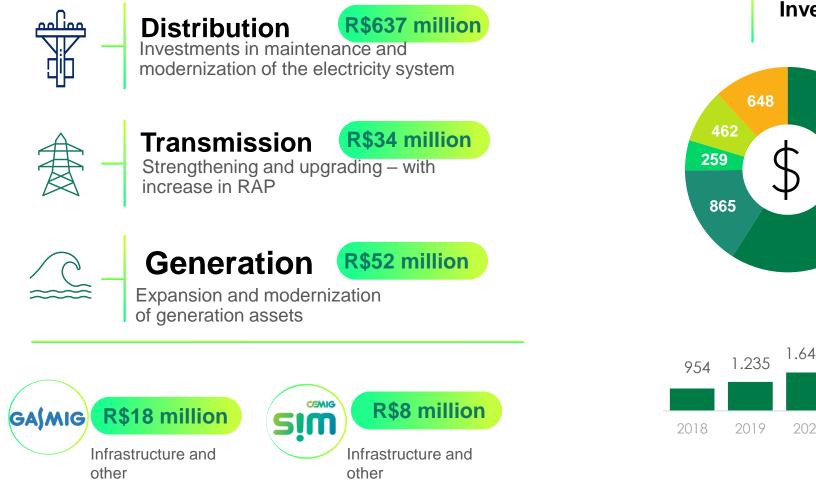
## Debt profile - consolidated

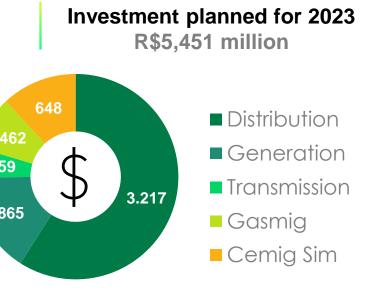
Debt and leverage continue to be low – ensuring sustainability of our operations

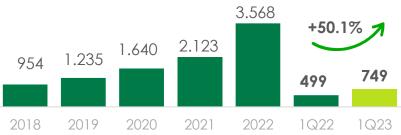


### Investment program – execution 1Q23

**R\$749 million** invested in first 3 months of 2023







# STRATEGY

### FOCUS ON MINAS FOCUS ON THE CLIENT

### **CEMIG's "Focus and Win!" Strategy**



- Focus on client (achieve top-level NPS in 2027)
- Capex excellence: Invest R\$ 18.4 **bn** by 2027 Managemen t of revenue
- Operational efficiency

- Generation
- Add ~1.1GWaverage by 2027
- invest R\$ 12.5 **bn** by 2027 preferably in renewables
- **Divest** Small Hydro Plants
- Expansion through new products

- Transmission • Invest R\$ 3.0
  - network strengthening and

Ŕ

- enhancement
- Expand transmission via auctions

and project

- - M&A investing **R\$ 0.5 bn** by 2027



- Strenathen **bn** by 2027 in **positioning** in most profitable segments
  - Contracts: Active management
    - Excellent risk management
    - Expand offer with attractive new products



- Develop new solar farm projects, with capex of **R\$ 3.2 bn** (by 2027) adding 540MWp
- Diaitalize trading model and client service
- Sustainability of the DG model

• Strenathen potential of the business's potential, investina **R\$ 2.3 bn** by 2027 - adding 90,000 clients by 2027 Improve governance

Gasmig

Disinvestments

Disinvest

businesses

- especially

Interests and

controlled

investees.

minority

jointly-

other

28

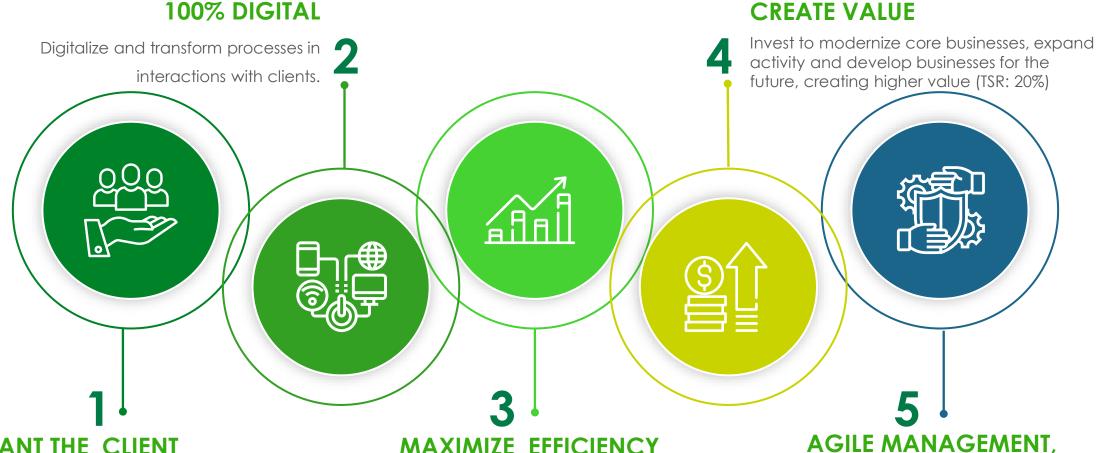
Innovation/ Technology

**NOSSA ENERGIA, SUA FORCA** 

- Invest R\$0.5 bn in new growth avenues and opportunities to increase efficiency of present businesses.
- Modernize platforms and infrastructure. with capex of R\$ 0.7 bn

# **Accelerating Cemig's transformation**

Focus on Cemig D and GT: lead in customer satisfaction and safety; achieve regulatory efficiency levels, through management with a modern, sustainable and private logic, TSR of 21%, making investments of around R\$42.2 billion with a focus on Minas Gerais



#### **100% DIGITAL**

#### ENCHANT THE CLIENT

Transform the client's experience to achieve top position in client satisfaction (NPS: top 3; IASC: score 80)

#### MAXIMIZE EFFICIENCY

Increase profit of current businesses, with Ebitda impact of R\$ 600mn and risks reduction.

#### AGILE MANAGEMENT, WITH SECURITY

29

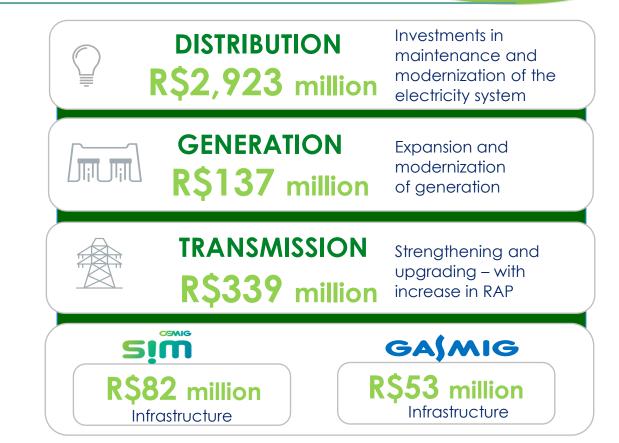
Implement modern, private-sector, sustainable management principles, and culture of results.

# Success in execution of investment program

CEANG NOSSA ENERGIA, SUA FORÇA

EXECUTION OF LARGEST INVESTMENT PROGRAM IN CEMIG'S HISTORY ENSURES MODERNIZATION AND RELIABILITY OF CEMIG'S ELECTRICITY SYSTEM





#### Execution of the strategic plan

| ACCELERATING                     | Cemig Strategic<br>Plan, 2021–2025 | Capex contracted              | Amount executed,<br>2021–2022 |
|----------------------------------|------------------------------------|-------------------------------|-------------------------------|
| <b>CEMIG'S</b><br>TRANSFORMATION | R\$ <b>22.5</b> billion            | R\$ <b>18.2</b> billion (81%) | R\$ <b>5.7</b> billion (25%)  |



## Updated strategic plan, 2023–2027

Largest investment plan in CEMIG's history – underlines the strategy: "FOCUS AND WIN!"

Focus on Minas Gerais In power generation, transmission and distribution, providing excellent service to the client, with safety and maximum efficiency, through sustainable management based on results, while making the largest

investments in the company's history.





32

#### Regulated sectors – networks with monopoly

- R\$**18.4 billion** in Distribution
- R\$**3.5 billion** in Transmission
- R\$2.3 billion in natural gas

#### Free markets – competitive environments

- R\$13.4 billion in generation
- R\$1.4 billion in innovation and IT
- R\$**3.2 billion** in distributed generation

## **CAPEX – CEMIG DISTRIBUTION**





R\$ 2.5 billion – 64 substations (new stations + expansion), 1,800 km of lines

#### **MEDIUM VOLTAGE**

**HIGH VOLTAGE** 



R\$ 2.9 billion – 118,000 works, connection of >900,000 new clients and 194,000 new installations in Distributed Generation

#### **PROTECTION OF REVENUE**

**R\$ 0.4 billion – 235,000** smart meters, substitution of 862,000 obsolete meters

**IMPROVEMENT OF NETWORKS** 



R\$ 1.4 billion – 18,500 reclosers, upgrading of thousands of km of network

#### CAPEX in 2023–2027: R\$ 18.3 billion



**Conversion from** single phase to 3-phase 30,000 km

Construction of 3,524 km of distribution lines



1,250,000 smart meters

**MORE POWER** program:



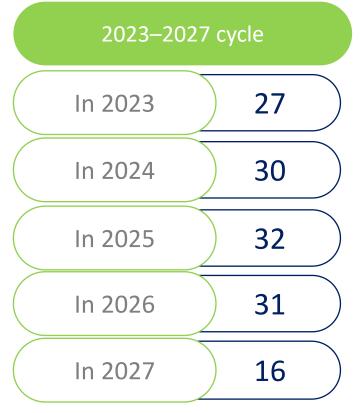
'Low-voltage Zero': 246,000 connections to combat losses

Construction of 136 **Substations** 

## Mais Energia' Program – substations



#### **136** new substations



Investment of **R\$ 3 billion** 



# The Minas Three - phase program 2022-2027



35

# Better **Reliability** and **Quality** in service to clients in the countryside



Conversion of 30,000 km networks from **single-phase** to **three-phase** Interconnections for operational flexibilities and automation of protection systems



Transforming subsistence agriculture into agribusiness

• Making more energy available for development of the countryside areas of Minas Gerais



Total investment planned through 2027: **R\$ 1.8 billion** 

# **CEMIG DISTRIBUTION**

CEANG NOSSA ENERGIA, SUA FORÇA

Initiatives planned for 2023

- Campaign for payment by PIX; digital invoicing
- Past due notification by WhatsApp and the Cemig Atende app
- 2 million temporary disconnections of supply for default
- 80,000 remote suspensions via smart meters
- 6 million Serasa and SCPC credit registry postings, or notary's-office protests
- Campaigns for renegotiation of debts
- **Regularization** of the debt of **Public authorities and hospitals**, together with Energy Efficiency actions
- Credit cards accepted for past due debts (bulletproofing our credit risk)
- Expansion of the Social (low-income) Tariff

### **CEMIG GT**

#### **ROBUST GROWTH UNDER THIS ADMINISTRATION**

#### **INVESTMENT RESUMED**

- From 2009 to 2018 Cemig invested less than R\$ 135 million/year in generation and transmission, without expansion or construction of any new generation plant
- New investments in **generation** approved in 2022, and in execution, include:
  - 274 MWp in floating solar plants (R\$ 1.7 billion)

• After 22 years, Cemig again bids and wins a contract in a Transmission auction (Auction 02/2022) Renewal o

Renewal of concessions 1,335 MW<sup>1</sup>



Wind – onshore and offshore 290 MW

**PLANNING FOR 2023–2027** 



Solar – conventional and floating 1,260 MW

#### R\$ 12.6 billion

(1) Based on 75% interest in plants with concessions renewed.

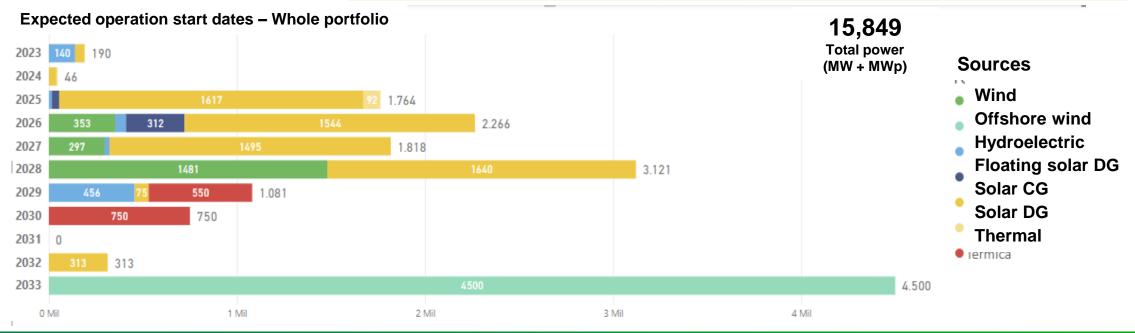
### Investments in generation

#### CEAGE NOSSA ENERGIA, SUA FORÇA

#### Present portfolio of generation investments



| Status      | Source  | Qty | Installed capacity<br>[MW / MWp] | Approximate<br>Offtake guarantee<br>[MW average] |
|-------------|---------|-----|----------------------------------|--|
|             | Wind    | 7   | 6,631                            | 3,675  |
| In          | Solar   | 26  | 6,948                            | 1,613  |
| development | Hydro   | 8   | 508                              | 340  |
|             | Thermal | 2   | 1,300                            | 1,019  |
| Approved    | Solar   | 5   | 462                              | 44   |
| Total       |         | 48  | 15,849                           | 6,691  |



### Expansion of generation – 100% RENEWABLE

#### Development of 100% renewable projects

Under construction: Boa Esperança and Três Marias Jusante photovoltaic plants

Boa Esperança photovoltaic plant: 100 MWp



- Municipality: Montes Claros (Minas Gerais)
- Planned capex: R\$ 500 mn
- Planned operational start date: September 2023

Três Marias Jusante photovoltaic plant: 70 MWp

39



- Municipality: Três Marias, Minas Gerais.
- Planned capex: **R\$ 400 mn**
- Planned operational start date: September 2023

### Expansion of generation – 100% RENEWABLE

#### CEANG NOSSA ENERGIA, SUA FORÇA

### Development of 100% renewable projects

Largest floating photovoltaic projects in Brazil, with concession grants issued

Três Marias Distributed Generation solar plant: **78 MWp**  Emborcação Distributed Generation solar plant: **157MWp** 

### Cajuru Distributed Generation solar plant: **39MWp**

40



- Municipality: Três Marias, Minas Gerais.
- Expected start of operation: 2026

- Municipality: Araguari, Minas Gerais
- Expected start of operation: 2026

- Municipality: Carmo do Cajuru, Minas
- Expected start of operation: 2025

### Investments in transmission

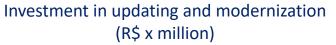
### Portfolio of investments in transmission

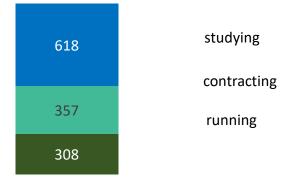
#### Straightening and enhancement

- Investments focused on updating and modernization of assets, enabling increased in BRR
- 26 projects currently being installed in Minas Gerais state
- Investments between R\$500/R\$600 million/Year

#### Expansion

- **Cemig GT won Lot 1** of Aneel Auction 2/2022: construction of the **165km** 230kV transmission line connecting the Governador Valadares 6 substation (in Minas Gerais) to the Verona substation (in Espírito Santo).
- Aneel estimated capex: **R\$ 119 million**
- Deadline for completion: 60 months
- Date for signature of concession contract: March 30, 2023







Barreiro Substation (1) Investment of R\$ 115 million





### **Drivers for CEMIG GT**





Focus on development of proprietary Renewable Generation projects, especially in Minas Gerais



Continue studies for disruptive projects, aligned with the Company's ESG policies



#### **Competitiveness** in Transmission **Auctions**;

Efficiency in strengthening and enhancement of the transmission network



Best project management practices, ensuring final works are in line with specification



In management of generation and transmission assets, maintain high levels of availability, above market benchmarks



In operation of generation and transmission assets, consolidate **remote operation** of largest plants and substations



Focus on **operational efficiency** 

### Retail market – Trading opportunities 2024

#### Potential of the retail market

(Brazil, clients still captive, Group A)

| Demand range<br>(=D) (kW) | Number of consumers | Total<br>consumption<br>(MWaverage) | Average<br>consumption<br>(MWaverage / consumer) |
|---------------------------|---------------------|-------------------------------------|--|
| 500 > D > 300             | 6,312               | 339                                 | 0.054  |
| 300 > D > 100             | 69,835              | 2,478                               | 0.035  |
| D < 100                   | 77,158              | 937                                 | 0.012  |
| TOTAL, high voltage       | 153,305             | 3,754                               | 0.024  |

#### Assumptions:

- We expect 80% of retail customers still in the captive market who have demand below 500 KW to migrate by 2032:
  - 3,000 MW<sub>average</sub>
  - 123,000 consumer units
- In Dec. 2028, Cemig would be serving 20% of these consumers:
  - 600 MWaverage
  - 24,500 consumer units



- Structuring of an area dedicated to the retail market
- Adaptation of products to the needs of smaller clients
- **Digitization** of customer service processes and **automation**
- Marketing action to promote Cemig in the Free Market

### **CAPEX - CEMIG SIM 2023 - 2027**

#### **Energy 100% clean and renewable**

- From 2019 to 2022 R\$ 175 mm was invested in buying assets, and R\$ 70 mn in closing transactions for new photovoltaic plants
- **R\$ 640 mm** injected in **2023** for investments in expansion of the asset portfolio
- These new investments will add 125 MWp of supply to clients, doubling the company's operational capacity
- Target: **R\$ 3.2 bn** by 2027, adding **540MWp**
- Average real return between 11% and 14%.



44

CEM

### **CAPEX - GASMIG 2023 – 2027**







Serve 2 more meso-regions of Minas Gerais Expand use of the existing gas pipelines Add 86,000 new clients Build 917 km of network Invest R\$ 1.8 billion in the gas distribution system Diversify suppliers of gas through public tenders Study use of Biomethane in distribution

Strengthen Gasmig's presence in Minas Gerais State

#### **CENTER-WEST PROJECT**

- 300 km of network to be built
- Investment of R\$ 780 million
- 24 months of works from 2023

#### EXTREMA PROJECT – POUSO ALEGRE

- Connection to transport pipeline
- 130 km of network to be built

45

- Investment of R\$ 780 million
- Works from 2025

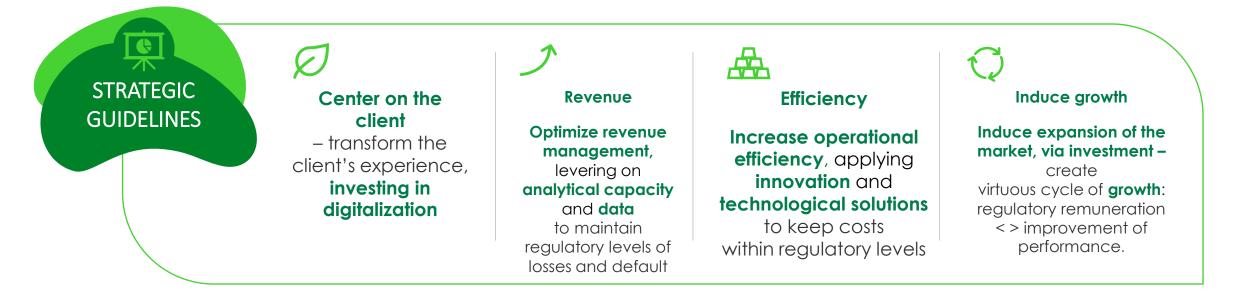
# Distribution Business

NOSSA ENERGIA, SUA FORÇA

47

AMBITION Transfo at least

Transform Cemig D into a benchmark for the distribution sector and an inducer of development of the state of Minas Gerais: Leader in client experience (top 3 in NPS) and safety – with performance at least at regulatory levels (increase Ebitda by R\$ 2bn, DEC at 95% of regulatory limit, FEC at 70% of regulatory limit) – prepared for the future through investments in smart grids, smart networks, digitalization and analytical capacity.



### Our energy transforming the lives of the people of Minas Gerais

Minas Gerais has the 3rd largest GDP in Brazil, behind only São Paulo and Rio de Janeiro GDP **MG** 2022: R\$924 bn (+3.5%) GDP **Brasil** 2022: R\$9.9 trillion(+2.9%) Growth Expectation 2022 : **+1.6%** 

Average Income(2021) R\$ 2,277

**IDEB** – Early years in elementary

HDI (2010) 0.731

school (2019) 6.3

2nd largest population in Brazil, approx. 10% of the country's population



4th largest in size, slightly larger than France and Spain, 40% larger than California

Source: IBGE

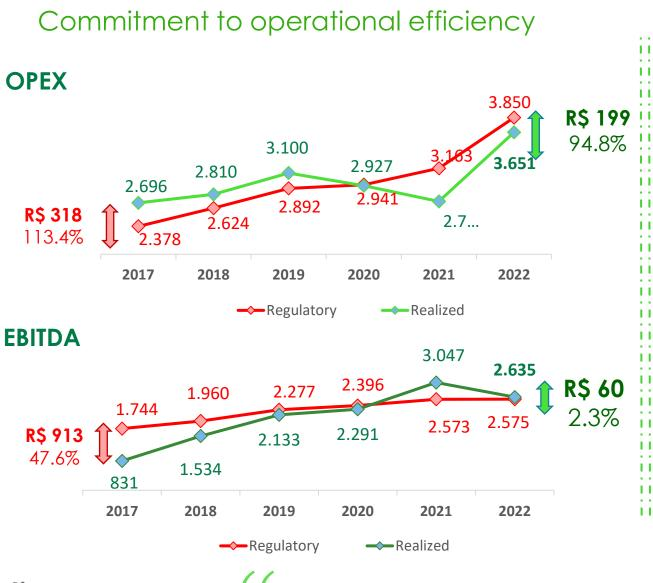
Inhabitants

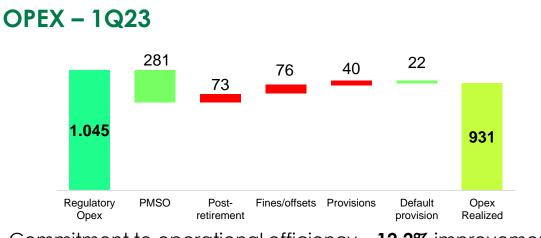
21MM

**48** 

GDP

### Cemig D - Opex and Ebitda x regulatory level

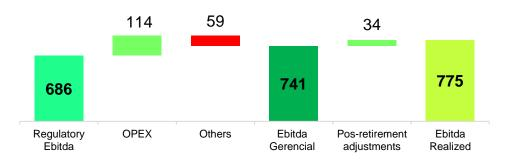




49

Commitment to operational efficiency – **12.2%** improvement in 1Q23 – Opex remains below regulatory limit

#### Ebitda – 1Q23



1Q23 Ebitda **8.0% (R\$ 55 million)** better than the regulatory threshold

R\$ mm Realized / Regulatory, %

### **Energy Losses - Cemig D**

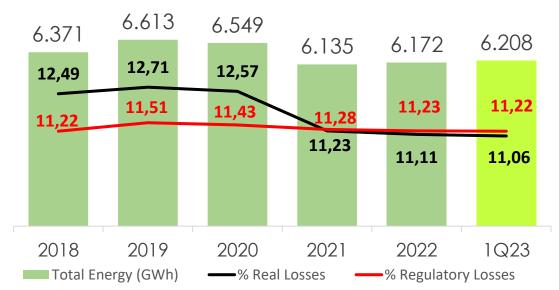
Actions of our Energy Recovery Plan have kept energy losses below the regulatory limits

### 1Q23 – Completed Initiatives

- ✓ 119,000 client inspections, reaching 31.3% of the 2023 forecast
- ✓ 97,000 obsolete meters replaced, out of a total of 600,000 in the year
- ✓ 100,000 conventional meters expected to be replaced by smart meters in 2023
- ✓ 1,900 clandestine connections regularized

Total Losses

50



Commitment to **keep** energy **losses** within **regulatory** limits

### **Cemig D market evolution**

+52.7% **1020** 

1Q22

51

 $( \mathfrak{O} )$ 

Losses of revenue from **DG** equated with Law 14,300

1Q23



Represented the Distributed Generation of the total energy consumed in CEMIG's concession area



Injected energy DG – GWh



### **Tariff Review and Readjustment**



66

| Regulatory asset base (RAB)                   | 2013   | 2018   | 2023   |
|---|--------|--------|--------|
| Remuneration Base – gross R\$                 | 15,724 | 20,490 | 25,587 |
| Remuneration Base – net R\$                   | 5,849  | 8,906  | 15,200 |
| Average depreciation rate                     | 3.84 % | 3.84%  | 3.95%  |
| WACC  | 7.51%  | 8.09%  | 7.43%  |
| Remuneration of the special obligations       | -      | 149    | 272    |
| CAIMI R\$                                     | 147    | 333    | 484    |
| QRR R\$ - Depreciation (Gross RAB x Dep rate) | 590    | 787    | 1,007  |
| Remuneration of capital R\$ (Net RAB x WACC)  | 587    | 1,236  | 1,976  |

52

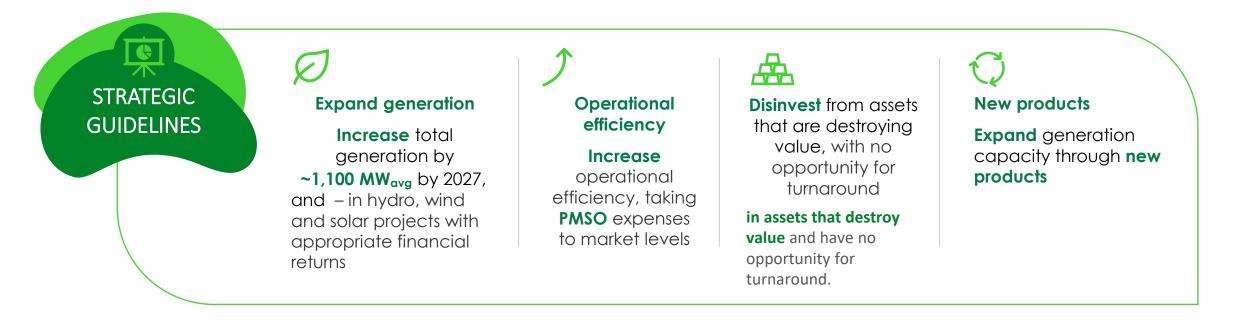
The tariff reviews occur every 5 years, and the next one will take place in May 2023

## Generation, Transmission and Trading business

### Generation

**AMBITION** 

(i) Increase total generation capacity by 1,100 MW<sub>average</sub> by 2027, focused on renewables;
 (ii) increase efficiency of the generation base,



Installed Capacity (MW)

2020

5,969.4

115.2

1.4

6,086.0

%

98.18

1.9

0.02

100

%

97.3

2,7

0.03

100

| 6 | 100% of Cemig's installed |
|---|---------------------------|
|   | capacity comes from       |
|   | renewable energy sources  |

#### **Energy Matrix**

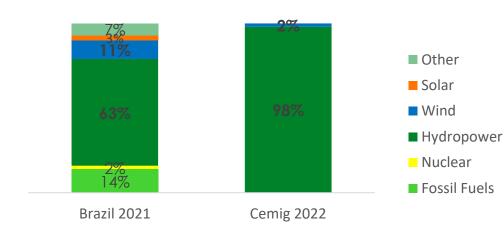
Source

Hydro

Wind

Solar

TOTAL





6

percentage that Cemig represents in Brazil's existing installed capacity

**NOSSA ENERGIA, SUA FORCA** 

99

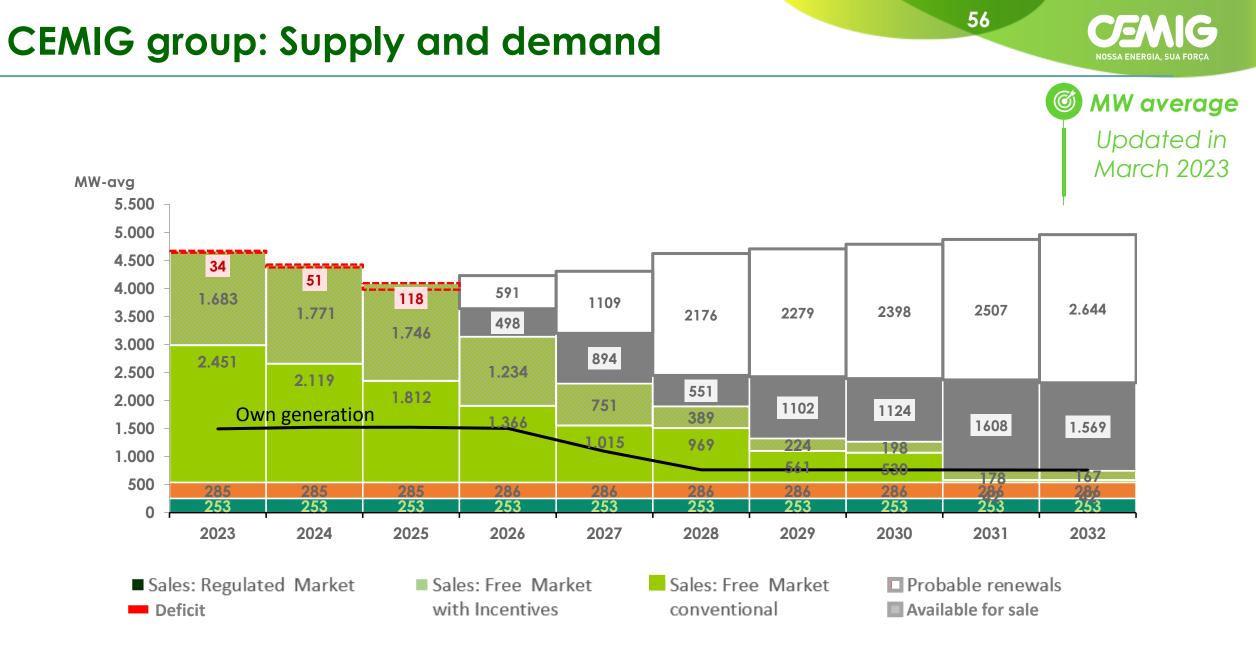
2022

5.369

147

1.4

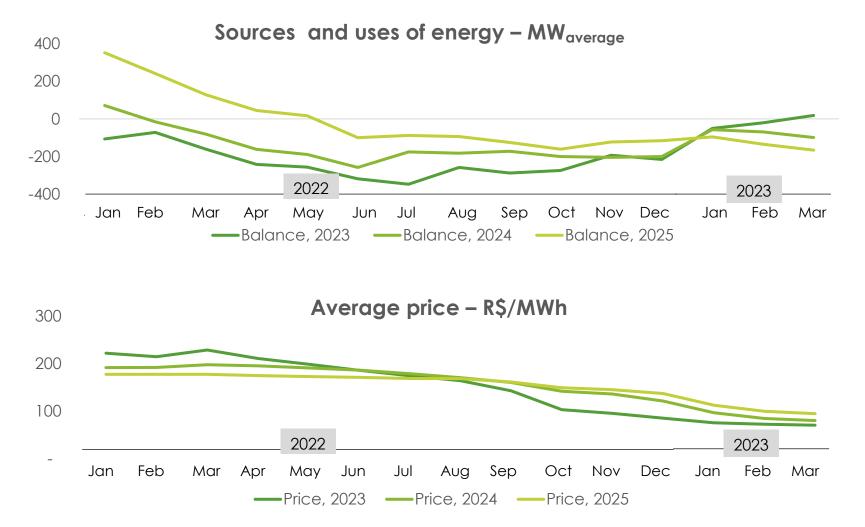
5,517



**Cemig group -** Considers the total availability of the Cemig group's generation companies (Cemig GT, Sá Carvalho, Horizontes, Cemig PCH, Rosal, Cemig Geração Três Marias, Cemig Geração Salto Grande, Cemig Geração Itutinga, Cemig Geração Camargos, Cemig Geração Leste, Cemig Geração Oeste, Cemig Geração Sul), plus purchases from outside sources.

### Accurate decision-making

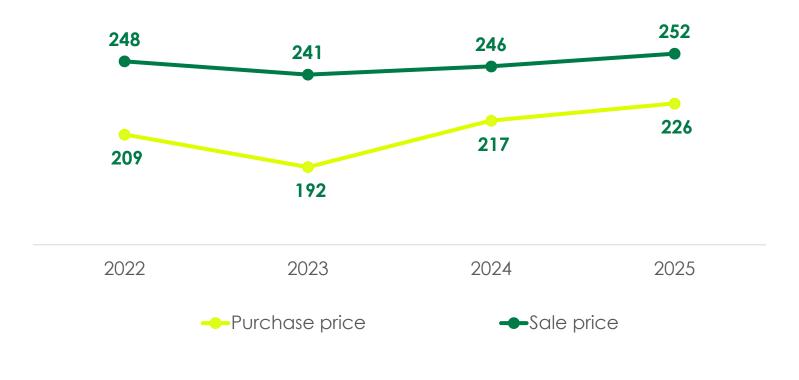
**Energy balance positions** from Jan. 2022 to Mar. 2023 *Correct analysis* of the trend enables *taking of accurate decisions* 



### Trading strategy

Carefully planned and executed **trading strategy** leads to **good results** in terms of **purchase** and **sale** prices, and **margins** 

Purchase and sale prices – R\$/MWh



Note: Prices include taxes except for ICMS

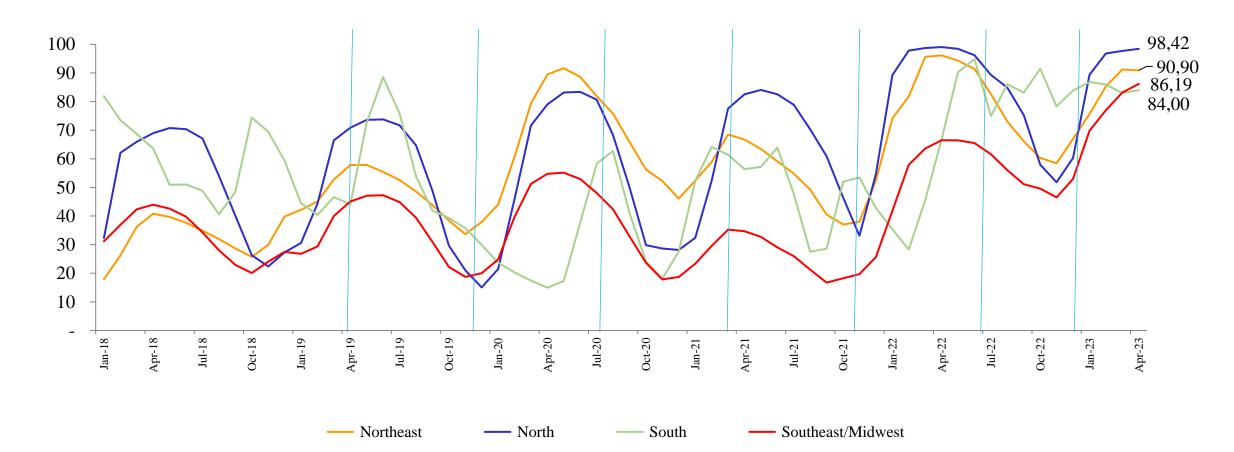
(\*) Sale prices shown include purchases of conventional supply and incentive-bearing supply from outside parties.

### Level of reservoirs (%)

**CEACE** NOSSA ENERGIA, SUA FORÇA

59

#### By region (%)\*

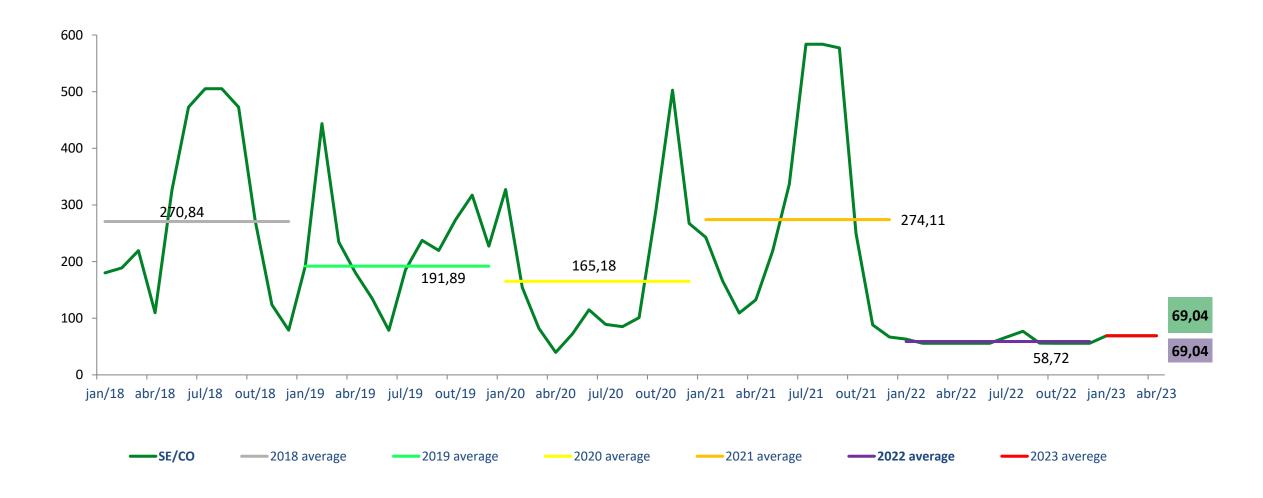


Source: http://www.ons.org.br

### Spot price

60 CSAGA ENERGIA, SUA FORÇA

#### Brazil: eletricity spot price – monthly average (R\$/MWh)

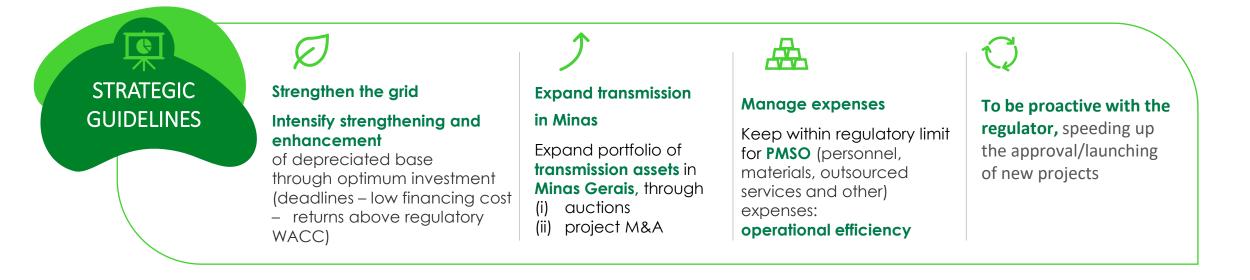


### Transmission

CEANG NOSSA ENERGIA, SUA FORÇA

61

AMBITION (i) strengthening and enhancement of the network, (ii) continuous improvement of efficiency; (i) increased participation in transmission in Minas Gerais – adding



### Transmission

NOSSA ENERGIA, SUA FORÇA

#### RAP – Annual Permitted Revenue

| Aneel Ratifying Resolution (REH) 3067/2022 (2022–2023 cycle) |           |         |                     |            |
|--|-----------|---------|---------------------|------------|
| Company  | R\$ '000  | % Cemig | Cemig<br>(R\$ '000) | Expiration |
| Cemig  | 925,247   | 100.00% | 925,247             |            |
| Cemig GT   | 810,629   | 100.00% | 810,629             | Dec. 2042  |
| Cemig Itajubá  | 75,310    | 100.00% | 75,310              | Oct. 2030  |
| Centroeste   | 30,575    | 100.00% | 30,575              | Mar. 2035  |
| Sete Lagoas  | 8,734     | 100.00% | 8,734               | Jun. 2041  |
| Taesa  | 3,453,500 | 21.68%  | 748,719             |            |
| TOTAL RAP - CEMIG  |           |         | 1,673,966           |            |

| REIMBURSEMENT FOR ASSETS – NATIONAL GRID |           |           |           |                                 |
|--|-----------|-----------|-----------|---------------------------------|
| R\$ '000 – per cycle                     | 2020-2021 | 2021-2022 | 2022-2023 | From 2023-2024,<br>to 2027-2028 |
| Economic                                 | 144,375   | 144,375   | 144,375   | 60,158                          |
| Financial                                | 332,489   | 88,662    | 129,953   | 275,556                         |
| TOTAL                                    | 476,864   | 233,038   | 274,328   | 335,714                         |

\* The figures for indemnity of National Grid components are included in the RAP of Cemig (first table).



Expand portfolio of Transmission in Minas Gerais through auctions

62



**Cemig GT** was the winner of Lot-1 of ANEEL's auction 2/2022

Lot-1 has important synergies and takes advantage of Cemig GT's existing operation and maintenance structure

| LOT 1 - Details     |                |  |
|---------------------|----------------|--|
| RAP                 | 16,9 million   |  |
| Discount            | 48,05%         |  |
| Localization        | MG/ES          |  |
| Extension           | 165 KM, 230 KV |  |
| CAPEX               | 199,3 million  |  |
| Construction Period | 60 months      |  |

**AMBITION** 

63

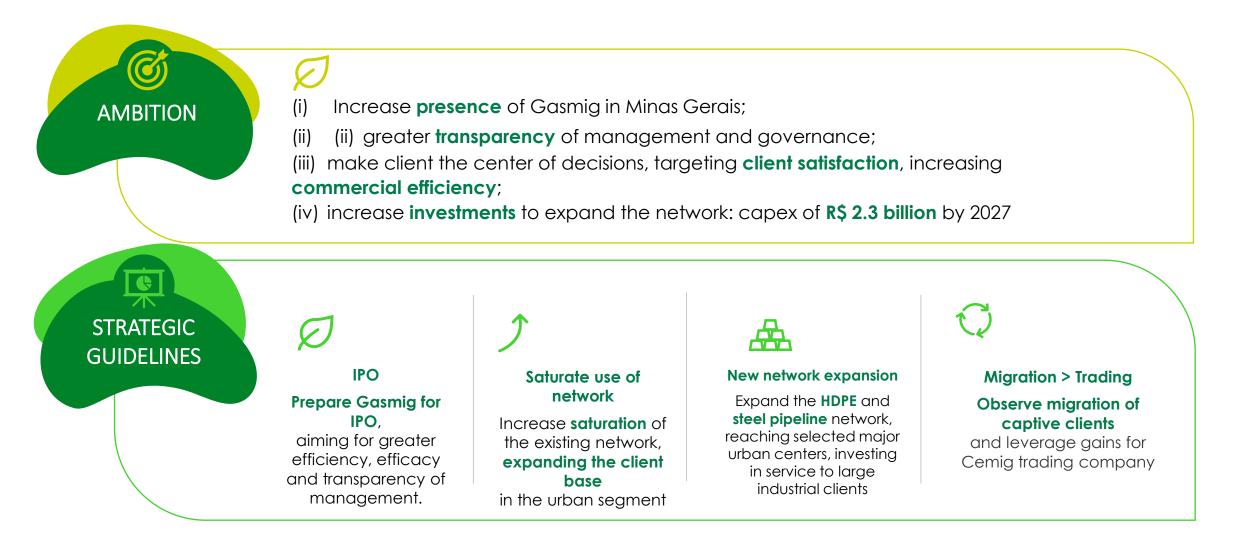
(i) Consolidate our position of leadership with final clients, bringing them to the center of all decisions, ensuring their satisfaction; (ii) achieve sales volume in the Free Market of 4.1 GW<sub>average</sub> in 2027, with
 (iii) gross margin higher than the market average, adopting the best risk management practices in

the sector





### Strategy summary – Gasmig



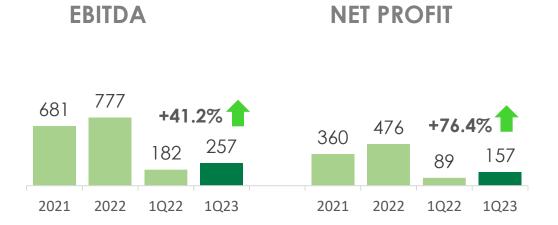
65

### Gasmig: in Numbers

Strong Ebitda, in spite of volume sold to final consumers lower due to better margens

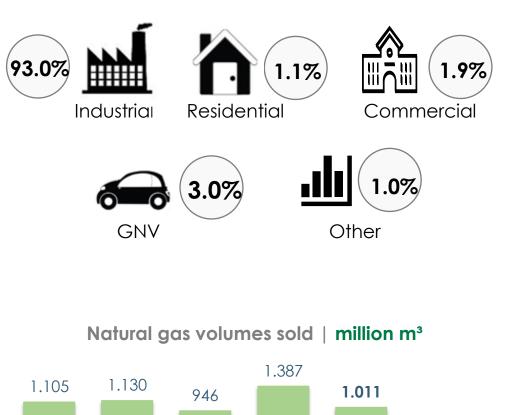
SEGMENTS SERVED | % VOLUME M3

66





Gasmig supplies an average daily volume of **2.8 million m**<sup>3</sup>



2018

2019

2020

2021

2022

255

1Q23

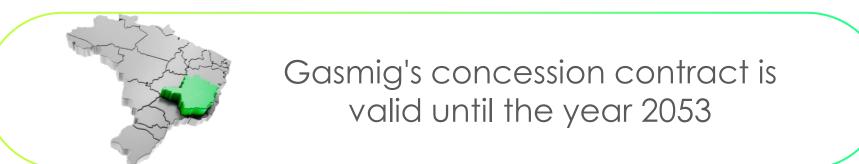
NOSSA ENERGIA, SUA FORÇA

67

The results of Gasmig's **second 5-year Tariff Review**, decided by the Minas Gerais Economic Development Department (SEDE), were published in **April 2022**:

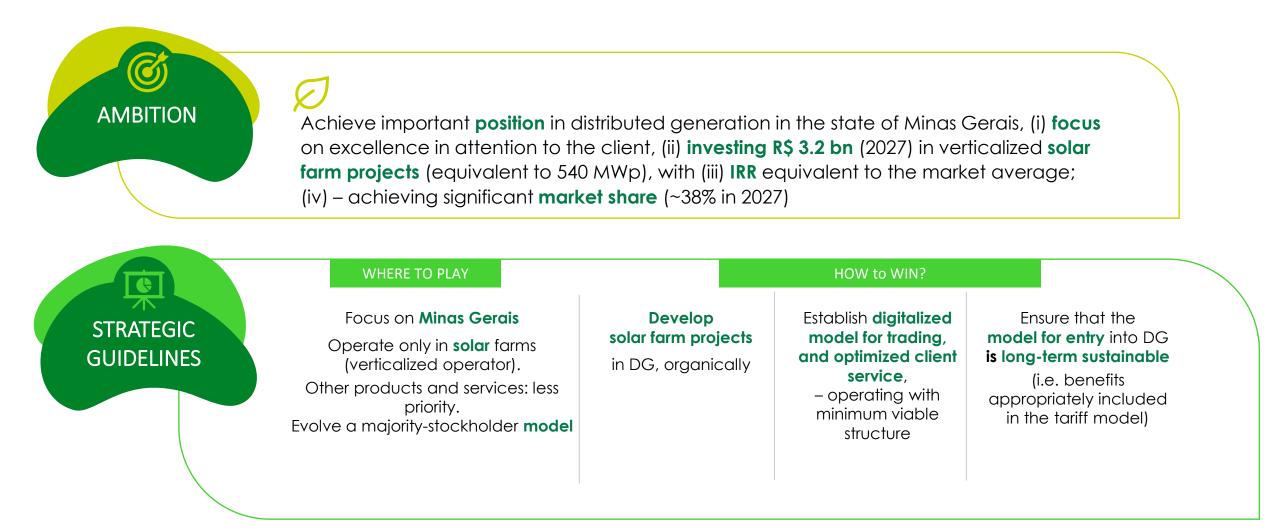
In spite of the reduction averaging 10.05% across all the consumer categories, we highlight:

- ✓ WACC reduced from 10.02% p.a. to 8.71% p.a.
- ✓ Regulatory Ebitda for 2022: R\$ 620 million
- ✓ Net Remuneration Base (BRL): R\$ 3,480 million
- $\checkmark\,$  Cost of PMSO was recognized in full by the regulator.





### Strategy summary – Distributed generation



69

### Innovation with tradition and credibility

#### 100% Renewable source

- Subscription Solar Energy
- Construction of solar power plants

#### **Sustainability**

- More than 22 thousand tons of CO2 avoided since the beginning of our operations in 2019
- More than R\$ 53 million saved by our customers, in the period

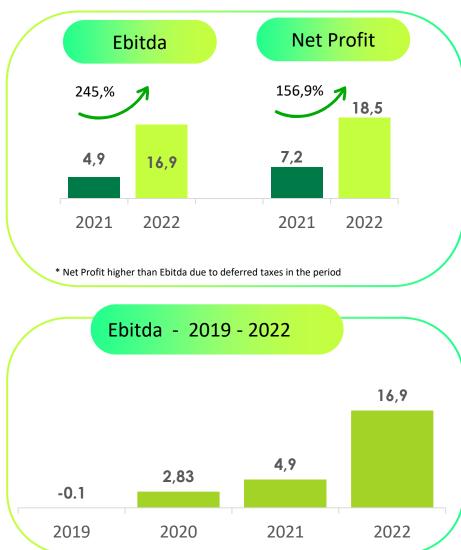
#### Guarantee of 100% clean and renewable energy



Requirements - Compliance with the demanding standards of the GHG Protocol, CDP and other standards

- Market Meeting the new requirements
- Traceable Complete traceability tool for renewable energy generation

Certification - Declaration of commercialization of renewable energy



70

#### **Cemig SIM in mumbers**

#### **Number of plants**

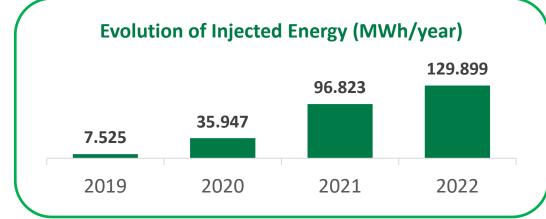
- In operation 25
- Under development 44

#### **Installed capacity**

- In operation 96 MWp
- Under development 169 MWp

#### **Number of Clients**

• More than 7,000





### Complying with commitments assumed







- Opex below regulatory limit (annual basis)
- Non-technical losses below regulatory level
- DEC outage indicator within regulatory limit
- ✓ Bonds liability management
- Strengthening of Cemig D's Investment Program

- Divestment of non-strategic assets
- Restructuring of postretirement benefit plans
- Digital transformation and investment in technology
- Investment in renewable generation sources (wind, solar)



**Renewals** of concessions

72

Growth in **retail electricity** sales



WHY INVEST IN CEMIG?





# CENIG

### **Investor Relations**

Telephone +55 31 3506-5024 ri@cemig.com.br http:/ri.cemig.com.br